

Executive Overview - TOPSpro Enterprise and eTests Online

Richard Ackermann

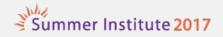
CASAS

rackermann@casas.org



Executive Overview in Four Parts

- Part I Essential Features of TE and eTests
- Part II Recent changes for WIOA
- Part III New features in TE & eTests
- Part IV Live demonstration of TE



TOPSpro Enterprise and eTests

- What are the essential features?
- What's in it for students?
- What's in it for teachers?
- What's in it for administrators?

Essential Features



- What is TE + eTests Online?
 - Student management and accountability system



- Two applications in one
- Online test administration
- Hosted by CASAS
- Secure web-based application
- FERPA compliant



Essential Features






- Flexible testing
- Multiple series & modalities
- Registration & data collection
- Practice tests
- Streamlined testing (locator)
- Accommodation features
- Automated timing
- Automated scoring/recording
- Immediate results
- Auto-selected next test
- Reduced risk of duplications
- Discourages cheating
 - No A, B, C, D indicators



- Used with CASAS eTests Online
- Automated scoring/recording
- Scanning option
- Import/export 3rd-Party data
- Record instructional hours
- Customizable listers
- Ad hoc reporting
- Drill-down: reports-to-data
- Actionable reports
- Compliance:
 - Data Integrity
 - NRS Federal Tables
 - Core Performance

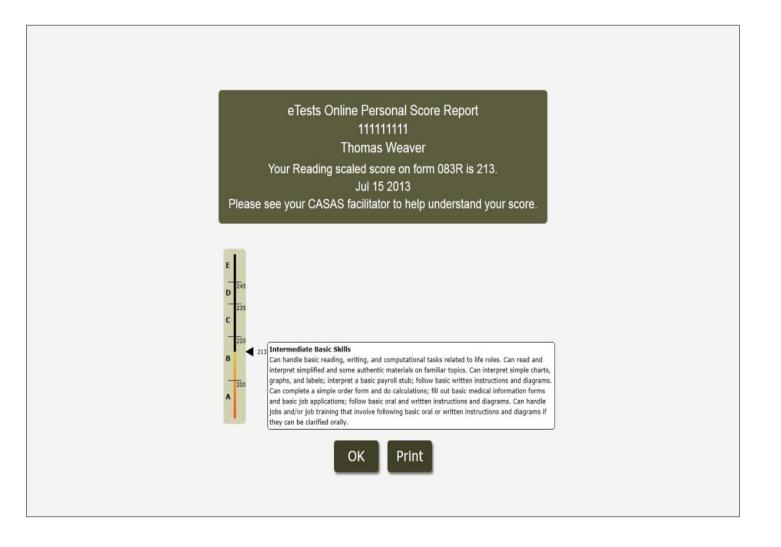


• What's in it for students?

- Basic computer skills
- Immediate score after testing (optional)
- Performance results in minutes









| 06/07/2011 15:37:20 | | I | ndivi | dual S | kills Profi | le | | | Pa | age 1 of Is |
|-------------------------------|----------------|-----------------------|-------|--------------|---------------------------------|------------------|---------------|--------------------|---------|-------------|
| Maria Gon ID# 8760435 | zalez | | | | | Ageno Pro gra | · | - Rol ling Hills / | Adult S | chool |
| | | | Scale | NRS * | | N | lumber of Ite | ms | | |
| Most Recent | Form | Date | Score | Level | Level | To tal | Correct | Attempted | | |
| Listening | 083L | 05/25/2010 | 204 | 4 | В | 36 | 21 | 30 | | |
| Reading | 084R | 05/07/2010 | 212 | 5 | В | 34 | 19 | 24 | | |
| | | | | 6 | Prodice Conto | | | | | |
| Reading Competencie | 25 | | | Correct | Reading Conte | ent Stand ard | 5 | | N | Corre |
| Basic Communication | | | 4 | 50 % | Vocabulary | | | | 31 | 70 |
| Consumer Economics | | | 15 | 80 % | General readir | - | insion | | 36 | 72 |
| Community resources Health | | | 3 | 33 % 60 % | Text in format Reference mat | | | | 23 | 65 40 |
| Employment | | | 16 | 75 % | Reading strate | | | | 34 | 70 |
| Learning to learn | | | 10 | 75 % | Reading strate | <u> </u> | | | 24 4 | 70 |
| Learning to rearn | | | 12 | 13 70 | Keauing and th | ninning shirts | | | 4 | 12 |
| Listening Competenci | es | | N | Correct | Listening Cont | tent Standar | ds | | N | Corre |
| Basic Communication | | | 12 | 75 % | Phonology | | | | 9 | 44 |
| Consumer Economics | | | 16 | 68 % | Vocabulary | | | | 48 | 56 |
| Community resources | | | 18 | 50 % | Grammar | | | | 48 | 56 |
| Health | | | 14 | 64 % | General Disco | urse | | | 42 | 57 |
| Employment | | | 21 | 52 % | Informational | Discourse | | | 18 | 55 |
| Government and law | | | 1 | 100 % | Strategies and | Critical Thin | king | | 41 | 60 |
| Reading Tasks | | | N | Correct | Listening Task | s | | | N | Corre |
| Forms | | | 8 | 75 % | Picture Promp | | | | 0 | N/ |
| Charts, maps, consum | er billings, m | natrices, graphs, tak | b 4 | 50 % | Comprehensio | - | | | 16 | 56 |
| Articles, paragraphs, s | | | 14 | 78 % | Predict next lin | | e | | 16 | 56 |
| Signs, price tags, adve | | r | 10 | 70 % | Identify true st | <u>v</u> | | ot | 16 | 56 |
| Measurement scales, | | | 0 | N/A | Responds to o | | | | 0 | N, |



| 1 | | " | ndiv | idual S | kills Profil | e | | | Pa | age 1 of 1 ISP |
|---------------------------|--------------------|--------------------|-------|---------|----------------|-----------------|--------------|----------------------------|---------|-------------------|
| John Morri ID# 1593579 | S | | | | | Agenc Progra | - | Rolling Hills A | dult S | thool |
| | | | Scale | NRS | * Form | N | umber of Ite | ms | Gr | ade |
| Most Recent | Form | Date | Score | Level | Level | Total | Correct | Attempted | | uiv. |
| Math | 017M | 11/12/2010 | 246 | 6 | D | 34 | 23 | 32 | _ | 1.1 |
| Reading | 187R | 11/11/2010 | 240 | 5 | D | 34 | 23 | 32 | | 0.3 |
| neduring | 10/1 | 11/11/2010 | 272 | | 0 | 34 | 21 | 52 | 1 | |
| Reading Competencie | s | | Ν | Correct | Reading Conte | ent Standard | 5 | | N | Correct |
| Consumer Economics | | | 9 | 77% | Vocabulary | | | | 29 | 68 % |
| Community resources | ommunity resources | | | | General readin | | 51 | 72 % | | |
| Health | | | | | Text in format | - | | | 8 | 62 % |
| Employment | | | 29 | 75% | Reference mat | terials | | | 5 | 80 % |
| Government and law | | | 12 | 50% | Reading strate | gies | | | 21 | 80 % |
| Learning to learn | | | 19 | 78% | Reading and t | | 16 | <mark>68</mark> % | | |
| | | | | | | | | | | |
| Math Competencies | | | N | Correct | Math Content | | | | N | Correct |
| Compute using whole | | | 6 | 100 % | Number sense | | | | 43 | 79 % |
| Compute using decima | | | 20 | 65 % | Algebra | | | | 15 | 80 % |
| Compute using fraction | | | 9 | 88% | Geometry | | | | 11 | 90 % |
| Compute with percent | | | 14 | 78% | Measurement | | | | 30 | 80 % |
| Use expressions, equat | | mulas | 13 | 76% | Data | | | | 20 | 75 % |
| Demonstrate measure | | | 23 | 82 % | Probability | | | | 2 | 50 % |
| Interpret data from gra | | npute averages | 7 | 100 % | | | | | | |
| Use statistics and prob | ability | | 2 | 50% | John Morris | | | to page this | | |
| Reading Tasks | | | N | Correct | has a likeliho | | | to pass this GED subsec | | |
| Forms | | | 2 | 50% | nus a fikeline | 70 % | | | | this a |
| Charts, maps, consume | ar hillings m | atrices graphs tab | | 69 % | | 70 % 84 % | | Language A Science | rts, wi | lung |
| Articles, paragraphs, se | | | 44 | 77% | | 84 % | | Social Studi | 95 | |
| Signs, price tags, adver | | | 44 | 100 % | | 84 % 75 % | | Language A | | ading |
| Measurement scales, o | | | 0 | N/A | | Math | nts, Re | oung | | |



| CASA | 5 | | C L | | |
|------------------------|------------------|----------------------|------------|--|-----------------------|
| | | | Stude | ent Performance | |
| 06/10/2011 19:55:24 | | | byT | festItem & Competency | Page 1 of 4 SCPTIC |
| Agency: | 4908 - Rolling | Hills Adult School | | Student: 000130472 Martinez, Isabel | |
| Site: | 6 - Southwest | Campus | | Test Date: 03/19/2012 | |
| Class: | 001 - ESL - Inte | ermediate Low | | Raw Score: 19 Scale Score: 212 | |
| Form: | 083R - Life and | d Work Reading Level | В | | |
| Position | Correct? | Comp No. | Task | Competency Description | |
| 1 | No | 0.2.1 | 3 | Respond appropriately to common pers. info. questions | |
| | | 7.2.1 | | Identify and paraphrase pertinent information | |
| 2 | Yes | 4.2.1 | 3 | Interpret wages, deductions, benefits, timekeeping forms | |
| | | 7.2.1 | | Identify and paraphrase pertinent information | |
| 3 | No | 4.1.3 | 4 | Identify, use information in job descriptions, ads | |
| | | 4.1.6 | | Interpret work-related vocabulary | |
| 4 | Yes | 4.1.3 | 4 | Identify, use information in job descriptions, ads | |
| | | 4.1.6 | | Interpret work-related vocabulary | |
| 5 | Yes | 4.1.2 | 1 | Follow proc. for applying for a job, incl. application forms | |
| | | 0.2.1 | | Respond appropriately to common pers. info. questions | |
| 6 | Yes | 4.1.2 | 1 | Follow proc. for applying for a job, incl. application forms | |
| | | 0.2.1 | | Respond appropriately to common pers. info. questions | |
| | | 2.3.2 | | Identify the months of the year and the days of the week | |
| 7 | Yes | 1.4.7 | 3 | Interpret in fo. about home maintenance; comm. w/landlord | |
| | | 7.2.1 | | Identify and paraphrase pertinent information | |
| | | 7.3.1 | | Identify a problem and its possible causes | |
| 8 | No | 1.4.7 | 3 | Interpret in fo. about home maintenance; comm. w/landlord | |
| | | 7.2.1 | | Identify and paraphrase pertinent information | |
| 9 | Yes | 1.4.7 | 3 | Interpret in fo. about home maintenance; comm. w/landlord | |
| | | 7.2.1 | | Identify and paraphrase pertinent information | |
| 10 | Yes | 1.4.2 | 4 | Select housing by interpreting ads, signs, and other info. | |
| 11 | Yes | 1.4.3 | 1 | Interpret lease and rental agreements | |
| 12 | No | 1.4.3 | 1 | Interpret lease and rental agreements | |
| 13 | No | 1.4.3 | 1 | Interpret lease and rental agreements | |
| 14 | Yes | 3.3.2 | 4 | Interpret medicine labels | |
| | | 3.3.1 | | Identify and use necessary medications | |



• What's in it for teachers?

- Spend zero time scoring tests
- Generate individual and class reports on demand
- Manage enrollment and track attendance with ease





| 03/01/2012 09:34:52 | 45 | | Class | Performance | Page 1 of 6 SCPSTIC2 |
|------------------------|--|--|-------|--|---|
| Agency: Form: | | Hills Adult School I Work Reading Leve | в | Total Tests: 37 Total Students: 3 | 5 |
| Position | Correct? | Comp No. | Task | Competency Description | |
| 24 0 | 27 % Test Question lumber | 1.1.3 1.9.4 2.2.5 5.3.8 7.2.2 | 2 | Interpret maps and graphs Interpret maps related to driving Use maps relating to travel needs Identify procedures for reporting a crime Analyze a situation, statement, or process | Bold Competency Descriptions give details about the Competency |
| 32 | 40 % | 4.2.1 | 3 | Interpret wages, deductions, benefits, timekeepi | Number |
| 29 | 45 % | Percentage o students who answered this question corr | 5 | Interpret info. for medical, dental, life insurance Interpret maps and graphs Interpret maps related to driving Ask for, give, follow, or clarify directions Use maps relating to travel needs | |
| 31 | 45 % | 3.2.1 | | Fill out medical health history forms | |
| 19 | 48% | 7.2.4 4.4.3 2.3.2 | 2 | Identify, make inferences: inductive, deductive re Interpret job-related signs, charts, diagrams, for Identify the months of the year and the days of th | Non-bold Competency Descriptions and |
| Numb | ompetency er on which uestion is | 7.2.2 4.2.1 1.1.6 | 2 | Analyze a situation, statement, or process Interpret wages, deductions, benefits, timekeep Count, convert, use coins, currency and symbols (| Numbers give additional details about the test item. |
| based | | 1.3.3 7.2.1 | 3 | Identify, use methods to buy goods, services, make Identify and paraphrase pertinent information | |
| 13 | 54 % | 1.4.3 | 1 | Interpret lease and rental agreements | |
| 25 | 54 % | 5.3.8 | 73 | Identify procedures for reporting a crime | |
| 20 | 56 % | Task Area | 2 | Identify and paraphrase pertinent information Interpret wages, deductions, benefits, timekeeping | ; forms |



| 06/04/2013 01:23:09 | S | S | tudent Te | st Sur Class | nmary | | | Page 1 of 41 STS4 |
|----------------------------|---|-----------|------------|------------------|-------|------------------|------------------------|----------------------|
| Agency: Site: Class: | 4908 - Rolling Hills Adu 1 - North Campus 1 - ABE | lt School | | Course Teache | | 1 - Team One, I | Main Campus - | |
| | | | | | | Test Hours of | Cumulative Hours of | |
| Student | | Status | Date | Form | Score | Instruction | Instruction | |
| 023945893 | Ford, Trayla B | Active | 09/01/2012 | 086R | 217 | 0 | 0 | |
| 098509389 | Aljmaner, Robin A | Active | 09/19/2012 | 130M | 214 | 0 | 0 | |
| | | Active | 09/19/2012 | 130R | 247 ♦ | 0 | 0 | |
| 298349872 | River, Autumn | Active | 10/23/2012 | 085R | 226 | 0 | 0 | |
| | | Active | 11/20/2012 | 086R | 237 | 0 | 0 | |
| 308303438 | Ankiel, Rick L | Active | 07/03/2012 | 085R | 221 | 0 | 0 | |
| | | Active | 07/05/2012 | 031M | 209♦ | 0 | 0 | |
| | | Active | 02/25/2013 | 033M | 214 | 0 | 0 | |
| 340993385 | Andrews, Dustin P | Active | 10/17/2012 | 130M | 212 | 0 | 0 | |
| | | Active | 10/17/2012 | 130R | 239 | 0 | 0 | |
| | | Active | 10/23/2012 | 033M | 212 | 0 | 0 | |
| | | Active | 02/01/2013 | 034M | 215 | 0 | 0 | |
| 364363453 | Jipper, Veronica A | Active | 10/09/2012 | 034M | 226 | 0 | 0 | |
| | | Active | 12/01/2012 | 035M | 229 | 0 | 0 | |
| 498098833 | Crespa, Jose | Active | 07/25/2012 | 130M | 217 | 0 | 0 | |
| | | Active | 07/25/2012 | 130R | 233 | 0 | 0 | |
| | | Active | 07/26/2012 | 035M | 224 | 0 | 0 | |
| 536363636 | Long, Bob A | Active | 09/01/2012 | 037R | 238 | 0 | 0 | |
| 872347348 | Fabroso Ruinistia I | Active | 07/01/2012 | 033M | 219 | 0 | 0 | |




| CASA | S | Nex | t Assigne | d Tes | t | | | | |
|----------------------------|---|-----------------------|--------------|--------------------|------------|--------------|----------------|-------|-----------------------|
| 06/03/2013 23:54:52 | | | by Class | Page 1 of 3 NAT | | | | | |
| Agency: Site: Class: | 4908 - Rolling Hills Adult 1 - North Campus 1 - ABE | School | Cour Teac | | 1 101 - | Team | s - | | |
| | | | Last Te | st | | | | N | lext Assigned Test |
| Student | | Class Administered | Date | Form | Level | Raw Score | Scale Score | Form | Test Series |
| 023945893 | Ford, Trayla B | 1 | 09/01/2012 | 086R | С | 14 | 217 | 085R | CIT, LW-1, LW-2, LW-3 |
| 098509389 | Aljmaner, Robin A | 1 | 09/19/2012 | 130M | | 9 | 214 | 013M | ECS |
| | | | | | | | | 033M | LW |
| | | | | | | | | 213M | WLS |
| | | 1 | 09/19/2012 | 130R | - | 22 | 247 • | 017R | ECS, WLS |
| | | | | | | | | 187R | LW-1, LW-2, LW-3 |
| 298349872 | River, Autumn | 1 | 11/20/2012 | 086R | С | 29 | 237 | 188R | CIT, LW-1, LW-2, LW-3 |
| 308303438 | Ankiel, Rick L | 1 | 02/25/2013 | 033M | В | 19 | 214 | 034M | LW |
| | | 1 | 07/03/2012 | 085R | С | 17 | 221 | 086R | CIT, LW-1, LW-2, LW-3 |
| 340993385 | Andrews, Dustin P | 1 | 02/01/2013 | 034M | В | 20 | 215 | 033M | LW |
| | | 1 | 10/17/2012 | 130R | | 19 | 239 | 017R | ECS, WLS |
| | | | | | | | - | 187R | LW-1, LW-2, LW-3 |
| 364363453 | Jipper, Veronica A | 1 | 12/01/2012 | 035M | С | 22 | 229 | 036M | LW |
| 498098833 | Crespa, Jose | 1 | 07/26/2012 | 035M | С | 18 | 224 | 036M | LW |
| | | 1 | 07/25/2012 | 130R | | 17 | 233 | 017R | ECS, WLS |
| | | | | | | | | 187R | LW-1, LW-2, LW-3 |
| 536363636 | Long, Bob A | 1 | 09/01/2012 | 037R | 1 | 22 | 238 | | |
| 872347348 | Fabroso, Ruinistia L | 1 | 07/01/2012 | 033M | В | 22 | 219 | 035M | LW |
| 002502075 | Hillon Jacpor | 1 | 12/21/2012 | 0940 | p | 14 | 205 | VACOU | 114/1 114/2 114/2 |



Attendance

| Daily Attendance | • |
|------------------|------------------|
| | Daily Attendance |

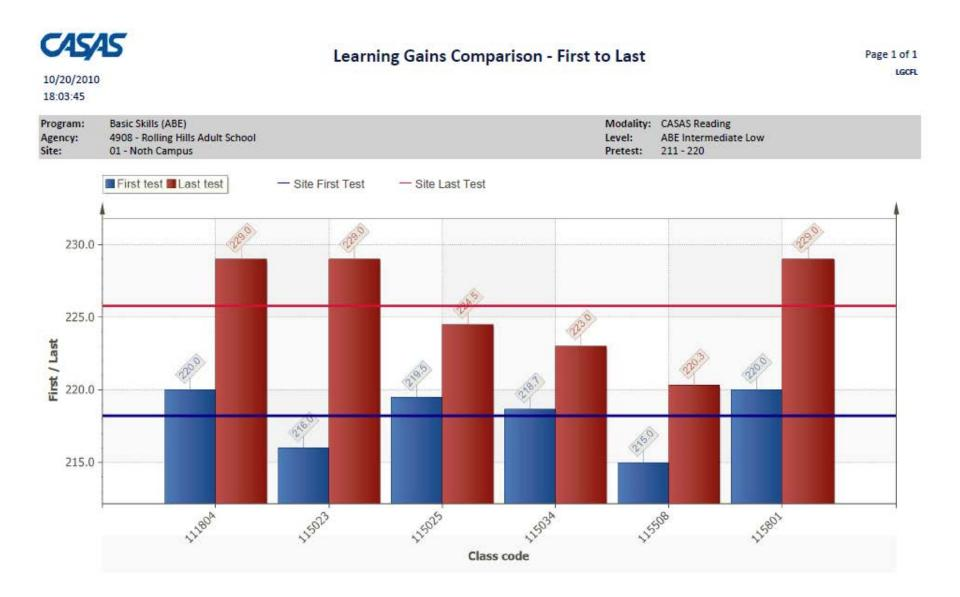
| Week: ④ 06/12/2017 - 06 | 6/18/2017 🕞 | | | | | Save 開 | Cancel 🧭 |
|--------------------------------|--------------|------------|------------|------------|------------|------------|------------|
| | Monday | Tuesday | Wednesday | Thursday | Friday | Saturday | Sunday |
| | 06/12/2017 | 06/13/2017 | 06/14/2017 | 06/15/2017 | 06/16/2017 | 06/17/2017 | 06/18/2017 |
| | \checkmark | | | | | | |
| | 60 | 60 🗙 | 60 | 60 | 60 | 60 | 60 |
| Sorted by Name | Fill | Fill | Fill | Fill | Fill | Fill | Fill |
| 913425098 / Rosalina Acuna | MM | MM | MM | MM | MM | MM | MM |
| 098509389 / Robin A Aljmaner | 60 | MM | MM | MM | MM | MM | MM |
| 903450983 / Mort J Alt | MM | MM | MM | MM | MM | MM | MM |
| 340993385 / Dustin P Andrews | MM | MM | MM | MM | MM | MM | MM |
| 308303438 / Rick L Ankiel | MM | MM | MM | MM | MM | MM | MM |
| 090983439 / Krissy Bartholomew | MM | MM | MM | MM | MM | MM | MM |
| 983579384 / Rupert Bork | MM | MM | MM | MM | MM | MM | MM |
| 987459744 / Josh P Cork | MM | MM | MM | MM | MM | MM | MM |



- What's in it for administrators?
 - Monitor program effectiveness
 - Track students in multiple programs
 - Meet accountability requirements







- AC AC



| 06/21/2016 14:35:05 | 5 | De | | ic Summa gency | Page 2 of 3 DS2 |
|------------------------|-----------------------------------|-----|-------|-------------------|--------------------|
| Agency: | 4908 - Rolling Hills Adult School | | | Students: | 237 |
| Gender | | # | % | Legend | |
| Male | | 125 | 52.74 | | |
| Female | | 111 | 46.84 | ▶Male | |
| N/A | | 1 | 0.42 | Female | |
| | | | | ▶N/A | |
| Highest Schoo | l Year | # | % | Legend | |
| Under 6 | | 27 | 11.39 | _ | |
| 6 - 8 | | 42 | 17.72 | D Under 6 | |
| 9 - 10 | | 53 | 22.36 | ▶ 6 - 8 | |
| 11 | | 33 | 13.92 | ▶ 9 - 10 | |
| 12 | | 40 | 16.88 | ▶11 | |
| 13+ | | 8 | 3.38 | ▶12 | |
| N/A | | 34 | 14.35 | ▶13+ | |
| | | | | N/A | |



06/13/2017 13:42:25

Table 4

Measurable Skill Gains by Entry Level

All Student Activity Dates

Page 1 of 2 NRS4

Agency: 4908 - Rolling Hills Adult School (RHAS)

Program Year: 2016-2017

| Entering Educational Functioning Level (A) | Total Number Enrolled (B) | Total Attendance Hours for all participants (C) | Number who achieved at least one educational functioning level gain (D) | Number who attained a secondary school diploma or its equivalent (E) | Number Separated Before Achieving Measurable Skill Gains (F) | Number Remaining in Program without Measurable Skill Gains (G) | Percentage Achieving Measurable Skill Gains (H) | Total number of Periods of Participation (I) | Total number of Periods of Participation with Measurable Skill Gains (J) | Percentage of Periods of Participation with Measurable Skill Gains (K) |
|--|------------------------------------|---|---|---|--|--|---|--|--|--|
| ABE Level 1 | 3 | 265 | 0 | 0 | 1 | 2 | 0.00 | 3 | 0 | 0.00 |
| ABE Level 2 | 1 | 25 | 0 | 0 | 0 | 1 | 0.00 | 1 | 0 | 0.00 |
| ABE Level 3 | 8 | 390 | 0 | 1 | 2 | 5 | 12.50 | 8 | 1 | 12.50 |
| ABE Level 4 | 7 | 269 | 0 | 0 | 3 | 4 | 0.00 | 7 | 0 | 0.00 |
| ABE Level 5 | 1 | 75 | 0 | 0 | 0 | 1 | 0.00 | 1 | 0 | 0.00 |
| ABE Level 6 | 1 | 125 | 0 | 0 | 1 | 0 | 0.00 | 2 | 0 | 0.00 |
| ABE Total | 21 | 1,149 | 0 | 1 | 7 | 13 | 0.00 | 22 | 1 | 4.55 |
| ESL Level 1 | 4 | 245 | 0 | 0 | 1 | 3 | 0.00 | 4 | 0 | 0.00 |
| ESL Level 2 | 5 | 460 | 3 | 0 | 0 | 2 | 60.00 | 6 | 3 | 50.00 |
| ESL Level 3 | 37 | 3,076 | 14 | 0 | 4 | 19 | 37.84 | 47 | 19 | 40.43 |
| ESL Level 4 | 20 | 1,488 | 11 | 0 | 4 | 5 | 55.00 | 25 | 12 | 48.00 |
| ESL Level 5 | 19 | 1,974 | 2 | 0 | 3 | 14 | 10.53 | 23 | 5 | 21.74 |
| ESL Level 6 | 11 | 1,098 | 0 | 0 | 2 | 9 | 0.00 | 11 | 0 | 0.00 |
| ESL Total | 96 | 8,341 | 30 | 0 | 14 | 52 | 31.25 | 116 | 39 | 33.62 |
| Grand Total | 117 | 9,490 | 30 | 1 | 21 | 65 | 25.64 | 138 | 40 | 28.99 |



Drill Down to Monitor, Program Year = 2016-2017, Agency = Rolling Hills Adult School (RHAS), Completed Level = No, Separated Achieving Measurable Skills Gain = No, ProgramAreald = ABE.

CASAS Table 4 06/13/2017 Page 1 of 1 Drill Down to Monitor 13:43:31 NRS/ Measurable Skill Gains by Entry Level All Student Activity Dates Program Year: 2016-2017 Agency: 4908 - Rolling Hills Adult School (RHAS) Periods of Participation absent B Posttest Pretest Separated Distance E Pop # Hours Level gain Is IELCE Days G Age Program HSE ΗR Re D Student Start Date End Date Form Score Form Score Level Date Level Date 023945893 F 29 ABE 50 04/03/2017 04/03/2017 71 086R 217 ABE L3 09/01/2016 Ford, Trayla B 1 Ankiel, Rick L 45 12/31/2016 12/31/2016 164 033M ABE L3 07/12/2016 308303438 M 29 ABE 1 219 Fabroso, Ruinistia L 872347348 F 27 ABE 14 09/01/2016 09/01/2016 285 033M 219 ABE L3 07/01/2016 1 Bestway, John W 039493489 M 28 HSE 1 75 04/01/2017 04/01/2017 73 035M 239 ABE L5 07/12/2016 Y Corkey, Karen V 091919119 F 28 HSE 1 80 04/01/2017 04/01/2017 73 085R 218 ABE L3 09/01/2016 Alt, Mort J 903450983 M 28 ABE 50 12/31/2016 12/31/2016 164 085R 234 ABE L4 10/01/2016 1 Andrews, Dustin P 340993385 M 31 ABE 1 60 12/01/2016 12/01/2016 194 033M 212 ABE L3 10/23/2016 034M 215 ABE L3 02/01/2017 35 11/30/2016 11/30/2016 195 035M ABE L4 07/26/2016 498098833 M 29 ABE 224 Crespa, Jose Gilmore, Bill 908374598 F 29 ABE 1 51 12/02/2016 12/02/2016 193 086R 212 ABE L3 07/25/2016 893593875 M 31 ABE 25 10/15/2016 10/15/2016 241 083R 206 ABE L2 09/21/2016 084R 205 ABE L2 12/21/2016 Hillen, Jasper 1 80 03/21/2017 03/21/2017 84 Rome, Trish I 938549357 F 28 HSE 1 033M 226 ABE L4 07/01/2016 Y 913425098 F 25 ABE 45 12/12/2016 12/12/2016 183 086R 227 ABE L4 12/10/2016 Y Acuna, Rosalina 1 C Van Hooser, Joan 224423412 F 52 ABE 1 113 01/21/2017 01/21/2017 143 310R 183 ABE L1 11/04/2016 311R 182 ABE L1 05/05/2017 γ Ramos, Tony 556543301 M 40 ABE 72 12/01/2016 12/01/2016 194 311R 180 ABE L1 09/12/2016



| 06/13/2017 13:58:28 | Periods Of Participation Audit | Page 2 of 5 NRSPOPA |
|-------------------------|--|------------------------|
| Program Year: 2016-2017 | Agency: 4908 - Rolling Hills Adult School (RHAS) | |
| | | |

| | | | | Daily | | ι | Jpdate | | Cu | mulated | | Test | | | Overall Hours | | | rs |
|---------------------------|-----------|-----|------------|------------|---|------------|----------|---|------------|------------|-----|------------|------------|-----|---------------|---|-----|-----|
| D Student | | PoP | Start Date | End Date | н | Start Date | End Date | н | Start Date | End Date | н | Start Date | End Date | н | D | U | С | т |
| Milibiritschi, Cornieasta | 908309830 | 1 | | | | | | | 10/29/2016 | 10/29/2016 | 38 | 09/01/2016 | 09/01/2016 | 0 | | | 38 | |
| Screbicizi, Ronald | 093182584 | 1 | | | | | | | 11/25/2016 | 11/25/2016 | 61 | 09/01/2016 | 09/01/2016 | 0 | | | 61 | |
| Zritpab, Humil | 092340934 | 1 | | | | | | | 01/26/2017 | 01/26/2017 | 37 | 09/01/2016 | 09/01/2016 | 0 | | | 37 | |
| Trazainicibrn, Iri | 098359843 | 1 | | | | | | | 01/26/2017 | 01/26/2017 | 91 | 09/01/2016 | 09/01/2016 | 0 | | | 91 | |
| Good, Jenny B | 509830030 | 1 | | | | | | | 11/30/2016 | 11/30/2016 | 56 | | | | | | 56 | |
| Schumann, Zola | 599661105 | 1 | | | | | | | 06/05/2017 | 06/05/2017 | 100 | 02/03/2017 | 02/03/2017 | 12 | | | 100 | 24 |
| | | 2 | | | | | | | | | | 05/07/2017 | 05/07/2017 | 12 | | | | |
| Voten, Jasone | 599661110 | 1 | | | | | | | 05/30/2017 | 05/30/2017 | 90 | 02/20/2017 | 05/02/2017 | 25 | | | 90 | 25 |
| Rodriguez, Alfred | 599661102 | 1 | | | | | | | 06/18/2017 | 06/18/2017 | 100 | 03/02/2017 | 03/02/2017 | 12 | | | 100 | 62 |
| | | 2 | | | | | | | | | | 06/07/2017 | 06/07/2017 | 50 | | | | |
| Banaste, Hazel | 599662103 | 1 | | | | | | | 05/27/2017 | 05/27/2017 | 110 | 02/04/2017 | 02/04/2017 | 10 | | | 110 | 20 |
| | | 2 | | | | | | | | | | 06/04/2017 | 06/04/2017 | 10 | | | | |
| Acuna, Rosalina | 913425098 | 1 | | | | | | | 12/12/2016 | 12/12/2016 | 45 | | | | | | 45 | |
| Van Hooser, Joan | 224423412 | 1 | | | | | | | 01/21/2017 | 01/21/2017 | 113 | 05/05/2017 | 05/05/2017 | 107 | | | 113 | 107 |
| Kim, Erica | 274564719 | 1 | | | | | | | 11/12/2016 | 11/12/2016 | 20 | | | | | | 20 | |
| Bol, Mianda | 258456852 | 1 | | | | | | | 06/08/2017 | 06/08/2017 | 59 | 05/20/2017 | 05/20/2017 | 51 | | | 59 | 51 |
| Tsakalides, Nicolai | 156236566 | 1 | | | | | | | 06/10/2017 | 06/10/2017 | 88 | 05/11/2017 | 05/11/2017 | 85 | | | 88 | 85 |
| Przesmicki, Walter | 515119987 | 1 | 06/12/2017 | 06/12/2017 | 1 | | | | 05/23/2017 | 05/23/2017 | 18 | | | | 1 | | 18 | |
| Vega, David | 508990089 | 1 | | | | | | | 05/23/2017 | 05/23/2017 | 25 | | | | | | 25 | |
| Wu. Shoufu | 511151043 | 1 | | | | | | | 05/23/2017 | 05/23/2017 | 28 | | | | | | 28 | |



Page 1 of 1

NRSS



Summary Audit

06/13/2017 13:42:25

Agency: 4908 - Rolling Hills Adult School (RHAS)

Program Year: 2016-2017

| | Program Year 2016-2017 | Period of Participation 1 | Period of Participation 2 | Period of Participation 3 | Period of Participation 4 |
|---------------------|------------------------|---------------------------|---------------------------|---------------------------|---------------------------|
| Selected Students: | 237 | 192 | 24 | 0 | 0 |
| Dropped Students: | 120 | 76 | 4 | 0 | 0 |
| Qualified Students: | 117 | 116 | 20 | 0 | 0 |

| | Program Year 2016-2017 | | Period of Participation 1 | | Period of Participation 2 | | Period of Participation 3 | | Period of Participation 4 | |
|---|------------------------|--------------|---------------------------|--------------|---------------------------|--------------|---------------------------|--------------|---------------------------|--------------|
| | Number of Cases | | Number of Cases | | Number of Cases | | Number of Cases | | Number of Cases | |
| Drop Reason | Duplicated | Unduplicated | Duplicated | Unduplicated | Duplicated | Unduplicated | Duplicated | Unduplicated | Duplicated | Unduplicated |
| 01 Missing birthdate or age outside of 16-110 | 1 | 1 | N/A | N/A | N/A | N/A | N/A | N/A | N/A | N/A |
| 02 Less than 12 hours of instruction | 57 | 57 | 13 | 13 | 3 | 3 | 0 | 0 | 0 | 0 |
| 03 Concurrently enrolled in High School/K12 | 6 | 4 | N/A | N/A | N/A | N/A | N/A | N/A | N/A | N/A |
| 04 No Gender | 1 | 0 | N/A | N/A | N/A | N/A | N/A | N/A | N/A | N/A |
| 05 No Ethnicity/race | 4 | 3 | N/A | N/A | N/A | N/A | N/A | N/A | N/A | N/A |
| 06 No accurate placement test or self-reported ASE High level | 58 | 49 | 58 | 52 | 1 | 0 | 0 | 0 | 0 | 0 |
| 08 Work-based project learner | 0 | 0 | N/A | N/A | N/A | N/A | N/A | N/A | N/A | N/A |
| 09 ESL Learner pretest score at ASE educational functioning level | 7 | 6 | 7 | 7 | 0 | 0 | 0 | 0 | 0 | 0 |




- How does TOPSpro Enterprise help local and state administrators?
 - Local, regional and statewide is aggregated
 - All data is auditable down to the student level
 - Skills performance can be compared at all levels
 - Programs can be monitored in real time via the Internet





What else?

- NRS Tables 1-12
- NRS Summary Audit
- NRS Tables Monitor
- NRS Periods of Participation
- NRS Performance
- Data Monitoring and Ad Hoc Reports
- Data exchange with 3rd party applications
- Program and Demographic Summary Reports
- Data match with workforce partners



 TOPSpro Enterprise Supports all NRS approved Adult Education Assessments

NRS Approved Pre/Post-Tests

- CASAS
- BEST
- GAIN
- TABE

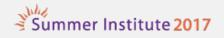
High School Equivalency (HSE)

- GED 2014
- HISET
- TASC



Part II - WIOA Regs Kicked in July 1

- More NRS Table Revisions to come
- Barriers to Employment
- Participant Individual Record Layout (PIRL)
- Common Performance Reporting

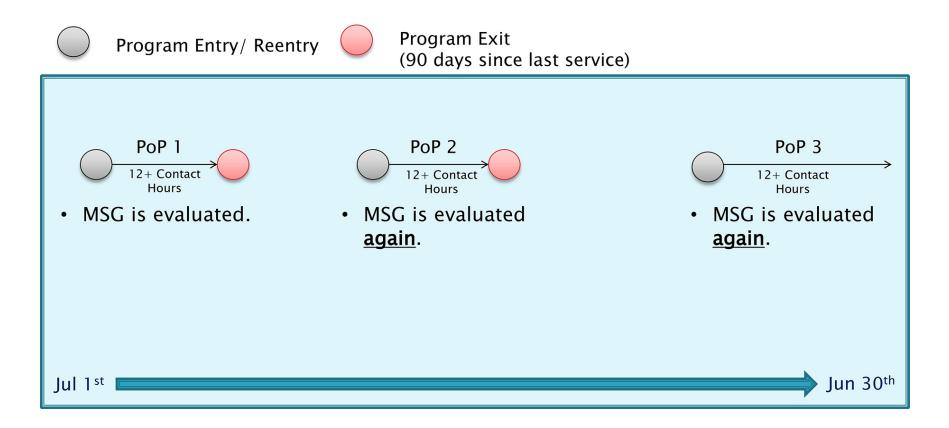


Participants vs. Reportable Individuals

- Participant:
 - Only upon achieving 12 contact hours after program entry
 - Reported on NRS and Statewide Performance Report tables
 - Count toward performance measures
- Reportable Individual:
 - Provides identifying information
 - Taken action that demonstrates an *intent* to use program services
 - Has *less* than 12 contact hours



Periods of Participation (POP) MSG Indicator Example





Challenges Ahead

WIOA Interoperability

- Sharing co-enrollments
- Exchanging common data
- Linking regional partners
- Managing common IDs





| 14 | EMPLOYMENT BARRIERS |
|------------|--------------------------------------|
| | (Mark all that apply or leave blank) |
| 0 | Cultural Barriers |
| \circ | Disabled |
| 0 | Displaced Homemaker |
| \circ | English Language |
| | Learner |
| \circ | Ex-Offender |
| \circ | Foster Care Youth |
| \circ | Homeless |
| \circ | Long-term Unemployed |
| \circ | Low Income |
| \circ | Low Levels of Literacy |
| \circ | Migrant Farmworker |
| \circ | Seasonal Farmworker |
| \circ | Single Parent |
| \bigcirc | No TANF within 2 yrs |



| EDUCATION | | | | | | |
|--|---|---|--|--|--|--|
| Passed GED | Enrolled in secondary program | I | | | | |
| Passed HiSET | Entered college | | | | | |
| Passed TASC | Transitioned to credit (transfer) | | | | | |
| Earned High School diploma | Transitioned to credit | | | | | |
| Returned to K-12 | (non-transfer) | | | | | |
| ○ Gained computer/tech skills | Attained credential | | | | | |
| Completed course | O Attained A.A. or A.S. degree | | | | | |
| Mastered course | O Attained B.A. or B.S. degree | | | | | |
| competencies | Entered graduate studies | | | | | |
| Earned certificate | Attained post graduate degree | | | | | |
| Educational achievement | Occupational skills licensure | | | | | |
| Skills progression | Occupational skills certificate | | | | | |
| Transcript or report card | Occupational certifications | | | | | |
| Secondary | Other recognized diploma, | | | | | |
| O Postsecondary | degree, or certificate | | | | | |



| | 8 SERVICES RECEIVED (Mark all that apply or leave blank) | | | | | | | | |
|---|---|--|--|--|--|--|--|--|--|
| | Supportive | | | | | | | | |
| | Training | | | | | | | | |
| | Transition | | | | | | | | |
| | Career | | | | | | | | |
| - | Basic | | | | | | | | |
| | Individualized | | | | | | | | |
| - | Information only | | | | | | | | |
| | Follow up | | | | | | | | |
| | Self-service | | | | | | | | |
| | Rehabilitation | | | | | | | | |
| | Voc. Rehabilitation | | | | | | | | |
| | Voc. Rehabilitation | | | | | | | | |
| | and employment | | | | | | | | |




Part III - New Features in TE & eTests

- Testing on multiple devices
- Data Collection Tool in eTests
- Restrict Teachers to own class in TE
- ISP Report: Likelihood of passing GED 2014
- Ability to take negative attendance

New eTests Features





New eTests Features

- Testing on multiple devices
 - Windows based computers
 - Chromebook and iPad
 - Tablets and touchscreen





New eTests Features





| Modalit | ies Options | Registration | Data | Layout | Admin | | |
|---------|--|--------------|-----------------|---------------------|----------------------|-----|--|
| | Selected Move up/down arrows to order data screens displayed to students | | | Available | | | |
| | Stude | ent Info | | Zip code | | | |
| | s | SN | | | Ward | | |
| | Ge | nder | | P | rogram information | | |
| 1 | | | > | | Birth date | | |
| ↓ | | + | High | est grade informati | on | | |
| | | | | Highe | est diploma informat | ion | |
| | | | Native language | | | | |
| | | | | Ethnicity | | | |

CASAS National Summer Institute 2016

TE Demo



- Let's start the demonstration!
- Contact: <u>rackermann@casas.org</u>, ext. 114





Thank You for Attending!

- Be sure to visit the CASAS website at <u>www.casas.org</u>
- Follow us on Twitter State twitter.com/CASASsystem and use the hashtag <u>#casassi2017</u> to tweet updates, photos, and stories.
- Keep in touch with Facebook facebook.com/CASASsystem use the hashtag <u>#casassi2017</u> to share photos and post stories.
- Visit us on the <u>YouTube Channel</u>