

Executive Overview - TOPSpro Enterprise and eTests Online

Richard Ackermann

CASAS

rackermann@casas.org



Executive Overview in Four Parts

- Part I Essential Features of TE and eTests
- Part II Recent changes for WIOA
- Part III New features in TE & eTests
- Part IV Core Performance / Student Portal



TOPSpro Enterprise and eTests

- What are the essential features?
- What's in it for students?
- What's in it for teachers?
- What's in it for administrators?

Essential Features



- What is TE + eTests Online?
 - Student management and accountability system







- Two applications in one
- Online test administration
- Hosted by CASAS
- Secure web-based application
- FERPA compliant



Essential Features





- Flexible testing
- Multiple series & modalities
- Registration & data collection
- Practice tests
- Streamlined testing (locator)
- Accommodation features
- Automated timing
- Automated scoring/recording
- Immediate results
- Auto-selected next test
- Reduced risk of duplications
- Discourages cheating
 - No A, B, C, D indicators



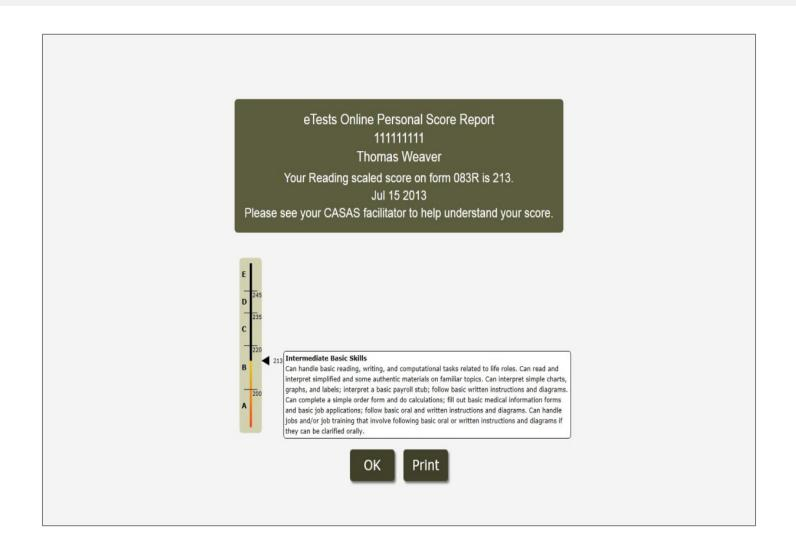
- Used with CASAS eTests Online
- Automated scoring/recording
- Scanning option
- Import/export 3rd-Party data
- Record instructional hours
- Customizable listers
- Ad hoc reporting
- Drill-down: reports-to-data
- Actionable reports
- Compliance:
 - Data Integrity
 - NRS Federal Tables
 - Core Performance



- What's in it for students?
 - Basic computer skills
 - Immediate score after testing (optional)
 - Performance results in minutes









06/07/2011 15:37:20		ı	ndivi	idual S	kills Profi	le			Pa	ige 1 of 1 ISP
Maria Gon	zalez					Agend Progr	•	- Rolling Hills	Adult S	chool
			Scale	NRS 1	Form	l N	lumber of Ite	ms		
Most Recent	Fo rm	Date	Score	Level	Level	Total	Correct	Attempted		
Listening	083L	05/25/2010	204	4	В	36	21	30		
Reading	084R	05/07/2010	212	5	В	34	19	24		
Reading Competenci	es		N	Correct	Reading Cont	ent Standard	S		N	Correct
Basic Communication	•		4	50 %	Vocabulary				31	70 %
Consumer Economics			15	80 %	General readi	ng comprehe	nsion		36	72 %
Community resource:	5		3	33 %	Text in format	-			23	65 %
Health			5	60 %	Reference ma				5	40 %
Employment			16	75 %	Reading strate				34	70 %
Learning to learn			12	75 %	Reading and t	hinking skills			4	75 %
Listening Competenc			N	Correct	Listening Con	tent Standar	ds		N	Correct
Basic Communication			12	75 %	Phonology				9	44 %
Consumer Economics			16	68 %	Vocabulary				48	56 %
Community resources	5		18	50 %	Grammar				48	56 %
Health			14	64 %	General Disco				42	57 %
Employment			21	52 %	Informational				18	55 %
Government and law			1	100 %	Strategies and	d Critical Thin	king		41	60 %
Reading Tasks			N	Correct	Listening Task	ks			N	Correct
Forms			8	75 %	Picture Promo				0	N/A
Charts, maps, consun	nerhillings n	natrices granhs tak		50 %	Comprehensi				16	56 %
Articles, paragraphs,			14	78 %	Predict next li		e		16	56 %
Signs, price tags, adve			10	70 %	Identify true s			of	16	56 %
Measurement scales,		product radical	0	N/A	Responds to o		according only	•	0	N/A



C45/45	Individual Skills Profile
06/07/2011	
15:51:28	

Page 1 of 1

John Morris

ID# 1593579

Agency: 4908 - Rolling Hills Adult School

Program: GED

			Scale	NRS *	Form	Ni	Grade		
Most Recent	Form	Date	Score	Level	Level	Total	Correct	Attempted	Equiv.
Math	017M	11/12/2010	246	6	D	34	23	32	11.1
Reading	187R	11/11/2010	242	5	D	34	21	32	10.3

Reading Competencies	N	Correct
Consumer Economics	9	77%
Community resources	24	66%
Health	13	76%
Employment	29	75%
Government and law	12	50%
Learning to learn	19	78%

Reading Content Standards	N	Correct
Vocabulary	29	68 %
General reading comprehension	51	72 %
Text in format	8	62 %
Reference materials	5	80 %
Reading strategies	21	80 %
Reading and thinking skills	16	68 %

Math Competencies	N	Correct
Compute using whole numbers	6	100 %
Compute using decimal fractions	20	65 %
Compute using fractions	9	88%
Compute with percents, rate, ratio, and proportion	14	78%
Use expressions, equations, and formulas	13	76%
Demonstrate measurement skills	23	82 %
Interpret data from graphs and compute averages	7	100 %
Use statistics and probability	2	50%

Math Content Standards	N	Correct
Number sense	43	79 %
Algebra	15	80 %
Geometry	11	90 %
Measurement	30	80 %
Data	20	75 %
Probability	2	50 %

Reading Tasks	N	Correct
Forms	2	50%
Charts, maps, consumer billings, matrices, graphs, table	13	69 %
Articles, paragraphs, sentences, directions, manuals	44	77%
Signs, price tags, advertisements, product labels	1	100 %
Measurement scales, diagrams	0	N/A

John Morris	to pass this
has a likelihood of	GED subsection
70 %	Language Arts, Writing
84 %	Science
84 %	Social Studies
75 %	Language Arts, Reading
97 %	Math



Student Performance

06/10/2011 by Test Item & Competency 19:55:24

Page 1 of 4 SCPTIC

Agency: 4908 - Rolling Hills Adult School Student: 000130472 Martinez, Isabel

Site: 6 - Southwest Campus Test Date: 03/19/2012

Class: 001 - ESL - Intermediate Low Raw Score: 19 Scale Score: 212

Form: 083R - Life and Work Reading Level B

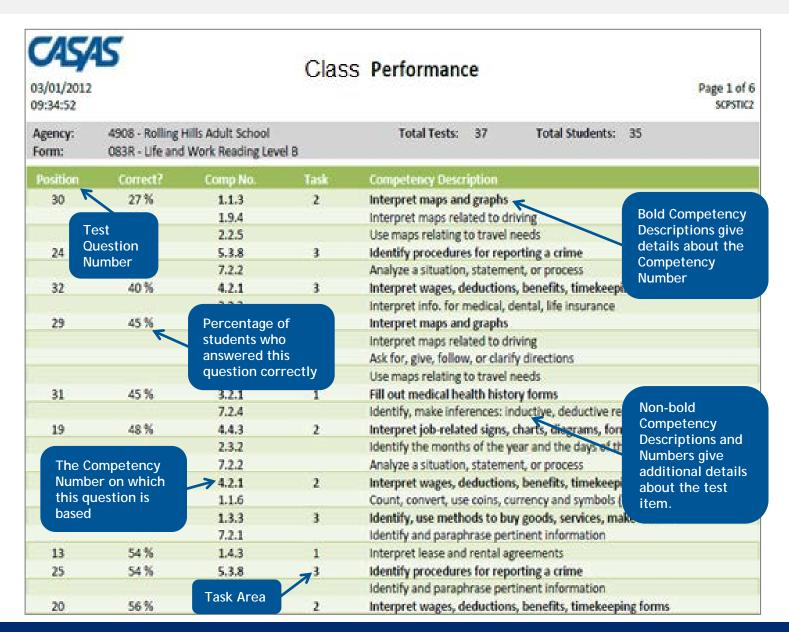
Position	Correct?	Comp No.	Task	Competency Description
1	No	0.2.1	3	Respond appropriately to common pers. info. questions
		7.2.1		Identify and paraphrase pertinent information
2	Yes	4.2.1	3	Interpret wages, deductions, benefits, timekeeping forms
		7.2.1		Identify and paraphrase pertinent information
3	No	4.1.3	4	Identify, use information in job descriptions, ads
		4.1.6		Interpret work-related vocabulary
4	Yes	4.1.3	4	Identify, use information in job descriptions, ads
		4.1.6		Interpret work-related vocabulary
5	Yes	4.1.2	1	Follow proc. for applying for a job, incl. application forms
		0.2.1		Respond appropriately to common pers. info. questions
6	Yes	4.1.2	1	Follow proc. for applying for a job, incl. application forms
		0.2.1		Respond appropriately to common pers. info. questions
		2.3.2		Identify the months of the year and the days of the week
7	Yes	1.4.7	3	Interpret info. about home maintenance; comm. w/landlord
		7.2.1		Identify and paraphrase pertinent information
		7.3.1		Identify a problem and its possible causes
8	No	1.4.7	3	Interpret in fo. about home maintenance; comm. w/landlord
		7.2.1		Identify and paraphrase pertinent information
9	Yes	1.4.7	3	Interpret in fo. about home maintenance; comm. w/landlord
		7.2.1		Identify and paraphrase pertinent information
10	Yes	1.4.2	4	Select housing by interpreting ads, signs, and other info.
11	Yes	1.4.3	1	Interpret lease and rental agreements
12	No	1.4.3	1	Interpret lease and rental agreements
13	No	1.4.3	1	Interpret lease and rental agreements
14	Yes	3.3.2	4	Interpret medicin e labels
		3.3.1		Identify and use necessary medications



- What's in it for teachers?
 - Spend zero time scoring tests
 - Generate individual and class reports on demand
 - Manage enrollment and track attendance with ease









Student Test Summary

06/04/2013 by Class Page 1 of 41 01:23:09 STS4

Agency: 4908 - Rolling Hills Adult School Course: 1

Site: 1 - North Campus Teacher: 101 - Team One, Main Campus -

Class: 1 - ABE

						Test	Cumulative	
						Hours of	Hours of	
Student		Status	Date	Form	Score	Instruction	Instruction	
023945893	Ford, Trayla B	Active	09/01/2012	086R	217	0	0	
098509389	Aljmaner, Robin A	Active	09/19/2012	130M	214	0	0	
		Active	09/19/2012	130R	247♦	0	0	
298349872	River, Autumn	Active	10/23/2012	085R	226	0	0	
		Active	11/20/2012	086R	237	0	0	
08303438	Ankiel, Rick L	Active	07/03/2012	085R	221	0	0	
		Active	07/05/2012	031M	209♦	0	0	
		Active	02/25/2013	033M	214	0	0	
340993385	Andrews, Dustin P	Active	10/17/2012	130M	212	0	0	
		Active	10/17/2012	130R	239	0	0	
		Active	10/23/2012	033M	212	0	0	
		Active	02/01/2013	034M	215	0	0	
364363453	Jipper, Veronica A	Active	10/09/2012	034M	226	0	0	
		Active	12/01/2012	035M	229	0	0	
198098833	Crespa, Jose	Active	07/25/2012	130M	217	0	0	
		Active	07/25/2012	130R	233	0	0	
		Active	07/26/2012	035M	224	0	0	
36363636	Long, Bob A	Active	09/01/2012	037R	238	0	0	
872347348	Fahroso Ruinistia I	Active	07/01/2012	033M	219	0	0	



Next Assigned Test

06/03/2013 23:54:52 by Class Page 1 of 34 NAT4

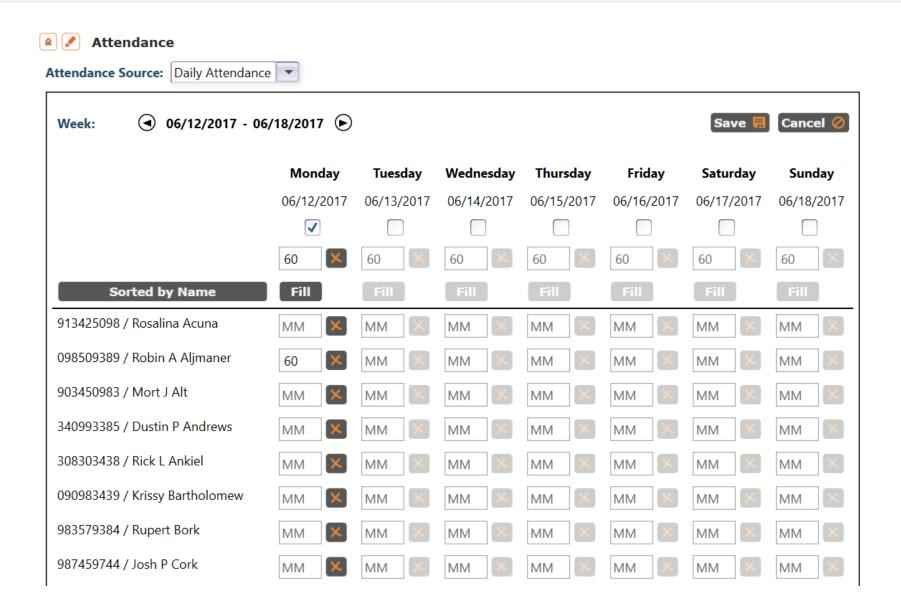
Agency: 4908 - Rolling Hills Adult School Course: 1

Site: 1 - North Campus Teacher: 101 - Team One, Main Campus -

Class: 1 - ABE

			Last Test						Next Assigned Test		
Student		Class Administered	Date	Form	Level	Raw Score	Scale Score	Form	Test Series		
023945893	Ford, Trayla B	1	09/01/2012	086R	C	14	217	085R	CIT, LW-1, LW-2, LW-3		
098509389	Aljmaner, Robin A	1	09/19/2012	130M		9	214	013M	ECS		
								033M	LW		
								213M	WLS		
		1	09/19/2012	130R		22	247 •	017R	ECS, WLS		
								187R	LW-1, LW-2, LW-3		
298349872	River, Autumn	1	11/20/2012	086R	С	29	237	188R	CIT, LW-1, LW-2, LW-3		
308303438	Ankiel, Rick L	1	02/25/2013	033M	В	19	214	034M	LW		
		1	07/03/2012	085R	С	17	221	086R	CIT, LW-1, LW-2, LW-3		
340993385	Andrews, Dustin P	1	02/01/2013	034M	В	20	215	033M	LW		
		1	10/17/2012	130R		19	9 239	017R	ECS, WLS		
								187R	LW-1, LW-2, LW-3		
364363453	Jipper, Veronica A	1	12/01/2012	035M	С	22	229	036M	LW		
498098833	Crespa, Jose	1	07/26/2012	035M	С	18	224	036M	LW		
		1	07/25/2012	130R		17	233	017R	ECS, WLS		
								187R	LW-1, LW-2, LW-3		
536363636	Long, Bob A	1	09/01/2012	037R		22	238				
872347348	Fabroso, Ruinistia L	1	07/01/2012	033M	В	22	219	035M	LW		
002502075	Hillon Jacpor	1	12/21/7012	OOAD	D	1.4	205	neapy	134/1 134/2 134/2		







- What's in it for administrators?
 - Monitor program effectiveness
 - Track students in multiple programs
 - Meet accountability requirements







Learning Gains Comparison - First to Last

Page 1 of 1

10/20/2010 18:03:45









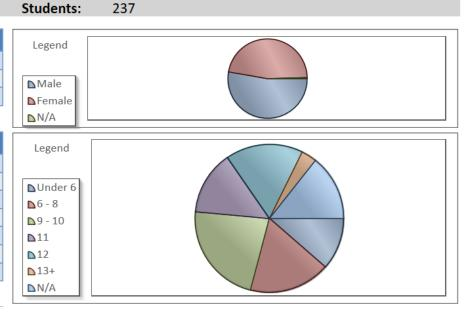
Demographic Summary

06/21/2016 Page 2 of 3 14:35:05 by Agency ps2

Agency: 4908 - Rolling Hills Adult School

Gender	#	%
Male	125	52.74
Female	111	46.84
N/A	1	0.42

Highest School Year	#	%
Under 6	27	11.39
6 - 8	42	17.72
9 - 10	53	22.36
11	33	13.92
12	40	16.88
13+	8	3.38
N/A	34	14.35







13:42:25

Table 4

Measurable Skill Gains by Entry Level All Student Activity Dates Page 1 of 2 NRS4

Agency: 4908 - Rolling Hills Adult School (RHAS)

Program Year: 2016-2017

Entering Educational Functioning Level (A)	Total Number Enrolled (B)	Total Attendance Hours for all participants (C)	Number who achieved at least one educational functioning level gain (D)	Number who attained a secondary school diploma or its equivalent (E)	Number Separated Before Achieving Measurable Skill Gains (F)	Number Remaining in Program without Measurable Skill Gains (G)	Percentage Achieving Measurable Skill Gains (H)	Total number of Periods of Participation (I)	Total number of Periods of Participation with Measurable Skill Gains (J)	Percentage of Periods of Participation with Measurable Skill Gains (K)
ABE Level 1	3	265	0	0	1	2	0.00	3	0	0.00
ABE Level 2	1	25	0	0	0	1	0.00	1	0	0.00
ABE Level 3	8	390	0	1	2	5	12.50	8	1	12.50
ABE Level 4	7	269	0	0	3	4	0.00	7	0	0.00
ABE Level 5	1	75	0	0	0	1	0.00	1	0	0.00
ABE Level 6	1	125	0	0	1	0	0.00	2	0	0.00
ABE Total	21	1,149	0	1	7	13	0.00	22	1	4.55
ESL Level 1	4	245	0	0	1	3	0.00	4	0	0.00
ESL Level 2	5	460	3	0	0	2	60.00	6	3	50.00
ESL Level 3	37	3,076	14	0	4	19	37.84	47	19	40.43
ESL Level 4	20	1,488	11	0	4	5	55.00	25	12	48.00
ESL Level 5	19	1,974	2	0	3	14	10.53	23	5	21.74
ESL Level 6	11	1,098	0	0	2	9	0.00	11	0	0.00
ESL Total	96	8,341	30	0	14	52	31.25	116	39	33.62
Grand Total	117	9,490	30	1	21	65	25.64	138	40	28.99





15:53:48

NRS Barriers To Employment

by Agency

Page 1 of 1 NRSBE2

Program Year: 2017-2018

Total Students: 9165

Agency: 4908 - Rolling Hil

4908 - Rolling Hills Adult School (RHAS)

Entering Educational Functioning Level	Cultural	Disabled	Displaced Homemaker	English Language Learner	Ex-offender	Foster Care Youth	Homeless	Long-term Unemployed	Low-	Low Level of Literacy		Seasonal Farmworker	_	No TANF in 2 Years or Less		Total
ABE Level 1	1	O O	0	0	0	1	1	0	1	0	0	0	2	0 Less	33	38
ABE Level 2	5	3	0	9	0	0	0	1	2	0	0	0	9	0	93	121
ABE Level 3	21	3	2	18	0	0	0	1	5	0	0	0	10	0	183	233
ABE Level 4	70	6	5	56	0	0	1	4	23	2	1	0	36	3	623	806
ABE Level 5	46	5	2	43	2	1	2	2	8	3	0	0	16	0	315	432
ABE Level 6	31	2	2	20	0	0	0	2	10	0	0	0	5	0	252	311
ESL Level 1	45	0	1	114	0	0	0	0	0	1	0	0	0	0	0	127
ESL Level 2	70	1	1	289	0	0	0	0	3	2	0	0	5	0	0	316
ESL Level 3	251	2	16	980	1	0	0	1	4	9	2	2	16	2	1	1,071
ESL Level 4	635	11	20	2,095	4	0	3	1	15	7	6	1	47	9	5	2,342
ESL Level 5	358	4	17	1,554	3	0	0	0	21	4	1	0	43	9	1	1,749
ESL Level 6	380	6	15	1,437	3	0	1	2	16	3	4	0	44	4	1	1,619
No Educational Functioning Level	0	0	0	0	0	0	0	0	0	0	0	0	0	0	0	0
Total	1,913	43	81	6,615	13	2	8	14	108	31	14	3	233	27	1,507	10,612
Total unduplicated	1,913	43	81	6,615	13	2	8	14	108	31	14	3	233	27	1,507	9,165



Students:



Ad Hoc NRS Tables

05/10/2018 21:18:46

by Agency

All Student Activity Dates

Page 1 of 2
AHNRS2

55

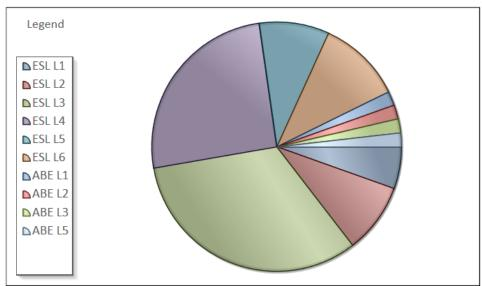
Agency: 4908 - Rolling Hills Adult School (RHAS)

Students:

123

Measurable Skills Gain: Achieved EFL gain

Entering Educational Functioning Level	#	%
ESL Level 1	3	5.45
ESL Level 2	5	9.09
ESL Level 3	18	32.73
ESL Level 4	14	25.45
ESL Level 5	5	9.09
ESL Level 6	6	10.91
ABE Level 1	1	1.82
ABE Level 2	1	1.82
ABE Level 3	1	1.82
ABE Level 4	0	0.00
ABE Level 5	1	1.82
ABE Level 6	0	0.00







19:52:42

NRS Persister

Educational Gains and Attendance by Educational Functioning Level
All Student Activity Dates

Page 1 of 2 NRSPERS

Agency: 4908 - Rolling Hills Adult School (RHAS)

Program Year: 2017-2018

Entering Educational Functioning Level (A)	Total Number Enrolled NRS Table 4 (B)	Total Number Enrolled NRS Table 4B (C)	Percentage of Persister (D)	Average Attendance Hours NRS Table 4 (E)	Average Attendance Hours NRS Table 4B (F)	Percentage with EFL Gain NRS Table 4 (G)	Percentage with EFL Gain NRS Table 4B (H)
ABE Level 1	4	3	75.00	76	77	25.00	33.33
ABE Level 2	2	2	100.00	35	35	50.00	50.00
ABE Level 3	7	2	28.57	50	52	14.29	50.00
ABE Level 4	5	3	60.00	40	29	0.00	0.00
ABE Level 5	2	0	0.00	47	0	50.00	0.00
ABE Level 6	1	0	0.00	125	0	0.00	0.00
ABE Total	21	10	47.62	373	193	19.05	30.00
ESL Level 1	6	5	83.33	60	64	50.00	60.00
ESL Level 2	7	6	85.71	90	96	71.43	83.33
ESL Level 3	36	27	75.00	82	90	50.00	74.07
ESL Level 4	22	18	81.82	81	81	63.64	77.78
ESL Level 5	19	14	73.68	113	128	26.32	42.86
ESL Level 6	12	11	91.67	69	68	50.00	54.55
ESL Total	102	81	79.41	495	527	50.00	66.67
Grand Total	123	91	73.98	868	720	44.72	62.64





06/13/2017

13:58:28

Periods Of Participation Audit

Page 2 of 5 NRSPOPA

Program Year: 2016-2017 Agency: 4908 - Rolling Hills Adult School (RHAS)

				Daily		l	Jpdate		Cu	mulated			Test		O۱	verall	Hou	ırs
Student		PoP	Start Date	End Date	н	Start Date	End Date	н	Start Date	End Date	н	Start Date	End Date	н	D	U	C	Т
Milibiritschi, Cornieasta	908309830	1							10/29/2016	10/29/2016	38	09/01/2016	09/01/2016	0			38	
Screbicizi, Ronald	093182584	1							11/25/2016	11/25/2016	61	09/01/2016	09/01/2016	0			61	
Zritpab, Humil	092340934	1							01/26/2017	01/26/2017	37	09/01/2016	09/01/2016	0			37	
Trazainicibrn, Iri	098359843	1							01/26/2017	01/26/2017	91	09/01/2016	09/01/2016	0			91	
Good, Jenny B	509830030	1							11/30/2016	11/30/2016	56						56	
Schumann, Zola	599661105	1							06/05/2017	06/05/2017	100	02/03/2017	02/03/2017	12			100	24
		2										05/07/2017	05/07/2017	12				
Voten, Jasone	599661110	1							05/30/2017	05/30/2017	90	02/20/2017	05/02/2017	25			90	2
Rodriguez, Alfred	599661102	1							06/18/2017	06/18/2017	100	03/02/2017	03/02/2017	12			100	6
		2										06/07/2017	06/07/2017	50				
Banaste, Hazel	599662103	1							05/27/2017	05/27/2017	110	02/04/2017	02/04/2017	10			110	2
		2										06/04/2017	06/04/2017	10				
Acuna, Rosalina	913425098	1							12/12/2016	12/12/2016	45						45	
Van Hooser, Joan	224423412	1							01/21/2017	01/21/2017	113	05/05/2017	05/05/2017	107			113	10
Kim, Erica	274564719	1							11/12/2016	11/12/2016	20						20	
Bol, Mianda	258456852	1							06/08/2017	06/08/2017	59	05/20/2017	05/20/2017	51			59	5
Tsakalides, Nicolai	156236566	1							06/10/2017	06/10/2017	88	05/11/2017	05/11/2017	85			88	8
Przesmicki, Walter	515119987	1	06/12/2017	06/12/2017	1				05/23/2017	05/23/2017	18				1		18	
Vega, David	508990089	1							05/23/2017	05/23/2017	25						25	
Wu. Shoufu	511151043	1							05/23/2017	05/23/2017	28						28	





Summary Audit

Page 1 of 1

06/13/2017 13:42:25

Agency: 4908 - Rolling Hills Adult School (RHAS)

Program Year: 2016-2017

	Program Year 2016-2017	Period of Participation 1	Period of Participation 2	Period of Participation 3	Period of Participation 4
Selected Students:	237	192	24	0	0
Dropped Students:	120	76	4	0	0
Qualified Students:	117	116	20	0	0

	Program Ye	ar 2016-2017	Period of Pa	rticipation 1	Period of Pa	rticipation 2	Period of Pa	orticipation 3	Period of Participation 4		
	Number	of Cases	Number	of Cases	Number	of Cases	Number	of Cases	Number of Cases		
Drop Reason	Duplicated	Unduplicated	Duplicated	Unduplicated	Duplicated	Unduplicated	Duplicated	Unduplicated	Duplicated	Unduplicated	
01 Missing birthdate or age outside of 16-110	1	1	N/A	N/A	N/A	N/A	N/A	N/A	N/A	N/A	
02 Less than 12 hours of instruction	57	57	13	13	3	3	0	0	0	0	
03 Concurrently enrolled in High School/K12	6	4	N/A	N/A	N/A	N/A	N/A	N/A	N/A	N/A	
04 No Gender	1	0	N/A	N/A	N/A	N/A	N/A	N/A	N/A	N/A	
05 No Ethnicity/race	4	3	N/A	N/A	N/A	N/A	N/A	N/A	N/A	N/A	
06 No accurate placement test or self-reported ASE High level	58	49	58	52	1	0	0	0	0	0	
08 Work-based project learner	0	0	N/A	N/A	N/A	N/A	N/A	N/A	N/A	N/A	
09 ESL Learner pretest score at ASE educational functioning level	7	6	7	7	0	0	0	0	0	0	



- How does TOPSpro Enterprise help local and state administrators?
 - Local, regional and statewide is aggregated
 - All data is auditable down to the student level
 - Skills performance can be compared at all levels
 - Programs can be monitored in real time via the Internet





What else?

- NRS Tables 1-12
- NRS Summary Audit
- NRS Tables Monitor
- NRS Periods of Participation
- NRS Performance
- Data Monitoring and Ad Hoc Reports
- Data exchange with 3rd party applications
- Program and Demographic Summary Reports
- Data match with workforce partners



 TOPSpro Enterprise Supports all NRS approved Adult Education Assessments

NRS Approved Pre/Post-Tests

- CASAS
- TABE
- BEST
- GAIN

High School Equivalency (HSE)

- GED 2014
- HISET
- TASC



Part II - WIOA Regs Kicked in July 1

- Periods of Participation adjusted for PY 17-18
- More NRS Table Revisions to come



WIOA Background

U.S. Department of Education

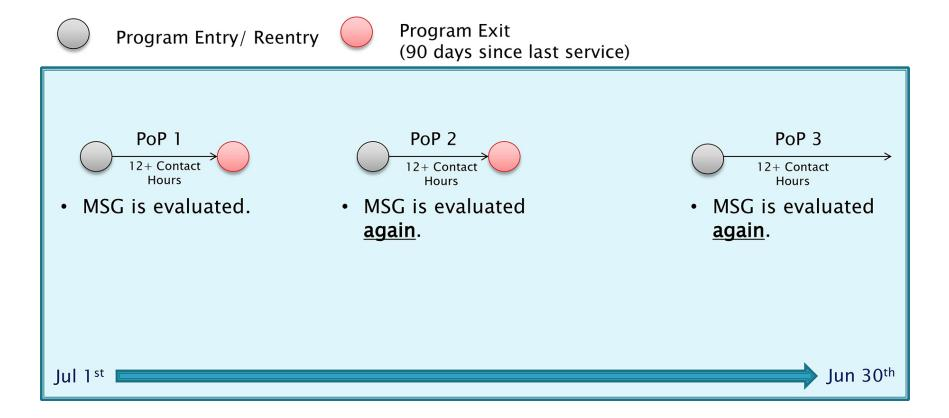
U.S. Department of Labor

WIOA Definitions



Periods of Participation (POP)

MSG Indicator Example



WIOA Definitions



Periods of Participation (POP)

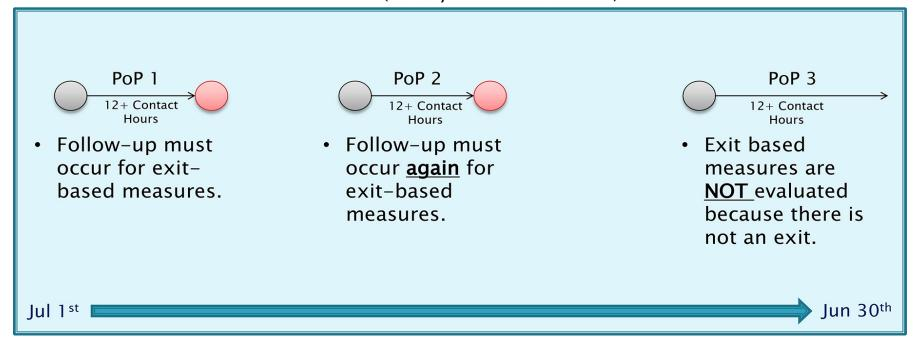
Follow-Up Indicators Example



Program Entry/ Reentry



Program Exit (90 days since last service)

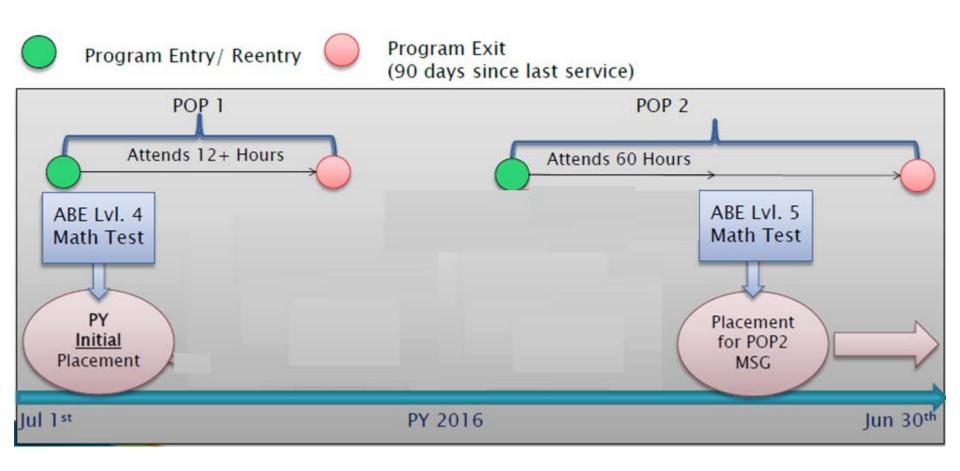




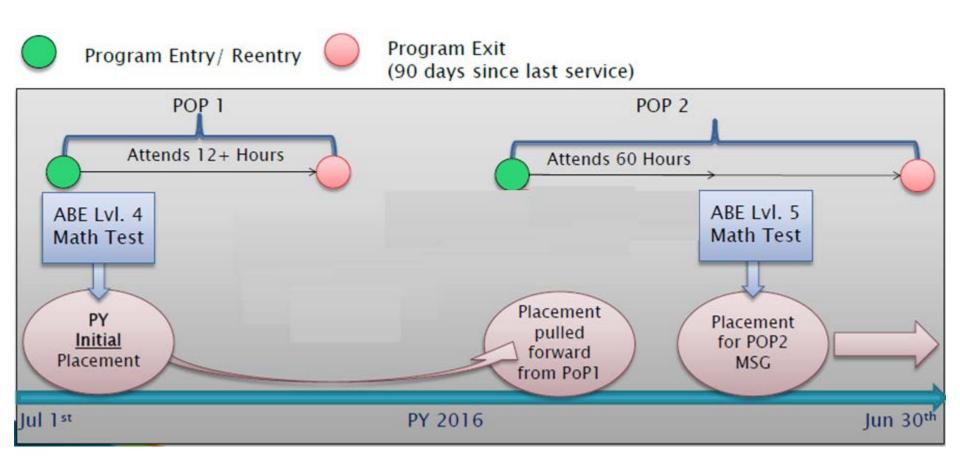
The practical reality of transforming WIA rules to WIOA in regard to Periods of Participation in PY 16-17 led to two major modifications for PY 17-18.

Meanwhile CASAS remained committed to not adding to the data collection burden of TOPSpro Enterprise users.

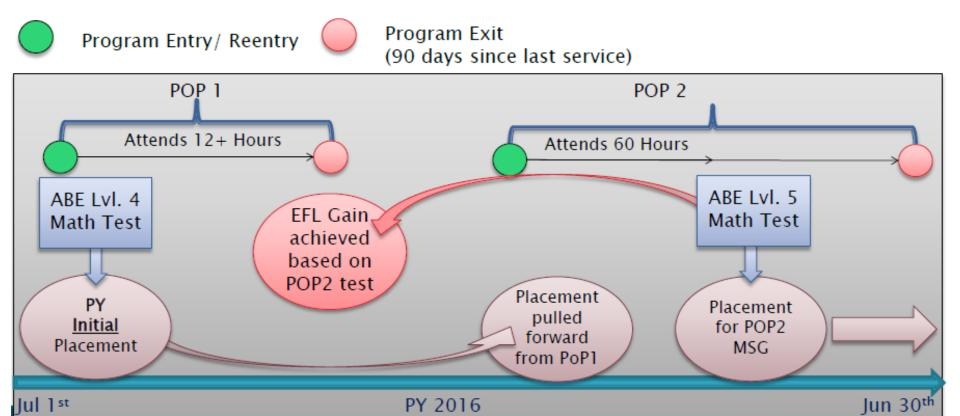






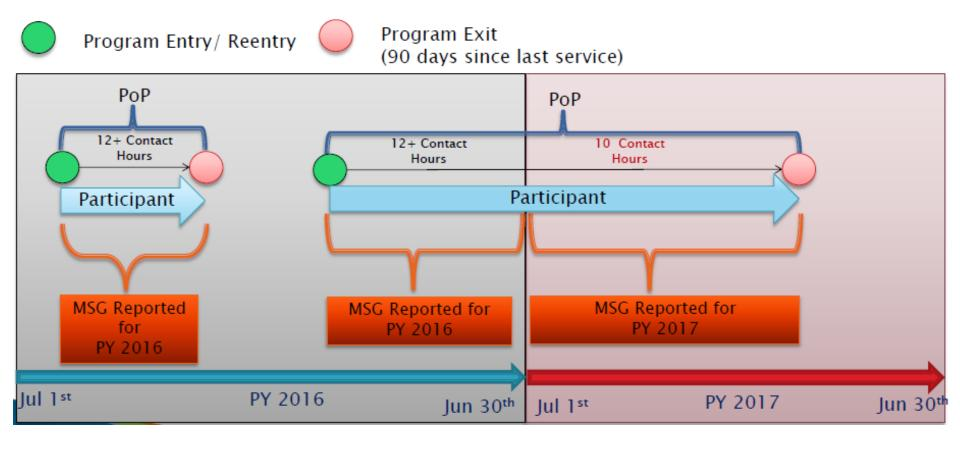






PY 2016





NRS Monitor





06/05/2017 09:55:03

Table 4 Drill Down to Monitor

Page 1 of 5

Measurable Skill Gains by Entry Level

All Student Activity Dates

Program Year: 2016-2017 Agency: 4908 - Rolling Hills Adult School

													Perio	ds of Pa	rticipation							
					B						ini			Pretest				Posttest		ءِ ا		폏
Student		Age Gender	e Program	Is ET	Distance	PoP#	Ho	ours	Start Date	End Date	Days abs	Form	Score	Level	Date	Form	Score	Level	Date	Level gai	HSE HS	Separate
Sharon, Abraham	515559917	M 38	B ESL/ELL	١	1	1	С	29	05/25/2017	05/25/2017	11	082RX	194	ESL L3	08/16/2016							
Martinez, Albello	575555204	M 39	ESL/ELL	١	1	1	С	14	08/04/2016	08/04/2016	112	082RX	216	ESL L5	08/04/2016	081RX	212	ESL L5	11/23/2016			
						2	С	144	11/24/2016	11/24/2016	193	081RX	212	ESL L5	11/23/2016							
Perez, Alberto	518204444	M 44	ESL/ELL	١	1	1	С	145	06/25/2017	06/25/2017	-20	085R	224	ESL L6	06/22/2017							
Fuentes, Alex	555158044	F 42	ESL/ELL	Y	1	1	С	24	09/16/2016	09/16/2016	262	086R	222	ESL L6	09/12/2016							
Gonzalez, Alex	565635167	M 48	B ESL/ELL	١	1	1	С	84	05/23/2017	05/23/2017	13	083R	210	ESL L4	05/23/2017							
Rodriguez, Alfred	599661102	M 45	ESL/ELL		Т	1	С	100	06/18/2017	06/18/2017	-13	083R	222	ESL L6	06/07/2017							
Perdita, Ana	90181241	F 31	L ESL/ELL			1	Т	60	10/22/2016	12/16/2016	171	084R	205	ESL L4	10/22/2016	084R	215	ESL L5	03/25/2017	Υ		
Pacheco, Andy	551784784	M 45	ESL/ELL	١	1	1	С	82	11/24/2016	02/01/2017	111	081RX	201	ESL L4	11/23/2016	084R	203	ESL L4	02/01/2017			
						2	С	50	05/23/2017	05/23/2017	13	981L	186	ESL L2	02/01/2017							
Roman, Angel	567899213	M 32	ESL/ELL	١	1	1	С	33	08/04/2016	08/04/2016	305	082RX	218	ESL L5	08/04/2016							
Rodriguez, Aurelio	644444187	M 35	ESL/ELL	١	1	1	С	82	11/24/2016	11/24/2016	193	081RX	220	ESL L5	11/23/2016	083R	215	ESL L5	05/03/2017			
Tejeda, Aurora	599663101	F 47	7 ESL/ELL			1	С	66	12/14/2016	12/14/2016	173	085R	234	ESL L6	12/01/2016							
Rodriguez, Carmen	034903948	F 59	ESL/ELL		Т	1	Т	105	09/01/2016	11/12/2016	205	027R	165	ESL L1	09/09/2016	028R	175	ESL L1	11/12/2016			
Leng, Chu	569077777	F 46	ESL/ELL	١	1	1	С	40	02/01/2017	02/01/2017	111	084R	191	ESL L3	02/01/2017							
						2	С	110	05/23/2017	05/23/2017	13	084R	191	ESL L3	02/01/2017	086R	226	ESL L6	06/22/2017	Υ		
Garcia, Chuckie T	897345398	M 33	B ESL/ELL			1	Т	110	09/01/2016	01/15/2017	141	083R	210	ESL L4	10/16/2016	085R	223	ESL L6	01/15/2017	Υ		
Milibiritschi, Cornieasta	908309830	F 56	ESL/ELL			1	С	38	10/29/2016	10/29/2016	219	081R	176	ESL L1	09/01/2016							
Martz, Daniela	523232615	F 27	7 ESL/ELL	Y	1	1	С	20	10/17/2016	10/17/2016	231	186R	218	ESL L5	10/11/2016							

Periods of Participation





NRS Data Integrity

02/26/2018 10:01:58

by Agency

Page 1 of 2 NRSDIR2

Agency: 4908 - Rolling Hills Adult School (RHAS) Program Year: 2017-2018

Summary Information	2017-2018	PoP 1	PoP 2	PoP 3	PoP 4
Total WIA Title II Learners	237	195	30	1	0
Learners Concurrently Enrolled in High School/K12	6	4	1	0	0
Total Learners eligible for WIA Title II	231	191	29	1	0

		Last Po		PoP	1	PoP	2	PoP	3	PoP	4
Item	Description	#	%	#	%	#	%	#	%	#	%
01	Missing Birthdate or outside 16-110	1	0%								
02	Less than 12 Hours of Instruction	19	8%	19	16%	6	21%	0	0%	0	0%
02a	Zero or Empty Hours of Instruction	14	6%	14	14%	4	14%	0	0%	0	0%
02b	Total hours between 1-11 hours	4	2%	4	3%	1	3%	0	0%	0	0%
03	No Highest Year of School/Degree Earned	35	15%								
03a	No Highest Year of School	32	14%								
03b	No Highest Degree Earned	8	3%								
08	No Pretest	49	21%	49	26%	0	0%	0	0%	0	0%
09	No Post-Test	93	40%	93	54%	12	41%	0	0%	0	0%
09a	No Post-Test or HSE/HSD	93	40%	93	54%	12	41%	0	0%	0	0%



19:34:50

NRS Periods Of Participation Audit

Page 1 of 5 NRSPOPA

Program Year: 2017-2018 Agency: 4908 - Rolling Hills Adult School (RHAS)

				Daily		ι	Jpdate		Cu	mulated			Test		Ov	erall	Ηοι	ırs
Student		PoP	Start Date	End Date	н	Start Date	End Date	Н	Start Date	End Date	н	Start Date	End Date	н	D	U	С	T
Acosta, Melinda	555141083	1															225	
		2							12/01/2017	01/03/2018	225							
Acuna, Rosalina	913425098	1							08/25/2017	07/01/2018	45						45	
Adalberto, Maria	94193397	1							08/14/2017	07/01/2018	30	08/14/2017	07/01/2018	60			30	60
Alt, Mort J	903450983	1							08/01/2017	07/01/2018	50						50	
Andrews, Dustin P	340993385	1							10/17/2017	07/01/2018	60						60	
Ankiel, Rick L	308303438	1							07/03/2017	07/01/2018	45						45	
Araiza, Roberto	511156803	1							08/04/2017	07/01/2018	71						71	
Armolos, Vicky	984759387	1							09/01/2017	07/01/2018	101	09/01/2017	07/01/2018	139			101	13
Arteste, Geralde	613132728	1							07/06/2017	07/01/2018	205						205	





23:02:25

Last Activity

Class:

44

Page 27 of 34 by Class

Program Year: 2017-2018 - Employment Opportunities Agency: 4908 - Rolling Hills Adult School (RHAS) Teacher: 541 - Kingsale, Eugene

Site: 05 - RHAS: Sunrise Center

				Func.			Pret	est		Post	test	Age	ncy Ho	ours	Cla	ass Hou	ırs	Last Activity
D	Student		Program	Level	Status	Form	Score	Date	Form	Score	Date	U	T	D	U	Ţ	D	(days)
6	Brown, Brian	858619760	Basic Skills (ABE)		Retained in program							110	0	0	110	0	0	155
6	Clifton, Montgomery	554465445	Basic Skills (ABE)		Retained in program							90	0	0	90	0	0	71
6	Montalban, Eduardo	112211121	Basic Skills (ABE)		Retained in program							95	89	0	95	89	0	88
6	Ramos, Gloria	577889989	Basic Skills (ABE)		Retained in program							132	0	0	132	0	0	53
	Van Hooser, Joan	224423412	Basic Skills (ABE)	ABE Beg. Lit.	Retained in program	310R	183	11/04/2017	311R	182	05/05/2018	113	107	0	113	107	0	40
6	Walton, Jennifer	303445505	Basic Skills (ABE)		Retained in program							92	0	0	92	0	0	145

Number of Students:

LA4

Periods of Participation





NRS Periods of Participation Statistics

06/15/2018 by Agency Page 1 of 2
19:44:33 NRSPOPS2

Program Year: 2017-2018

Agency: 4908 - Rolling Hills Adult School (RHAS)

Hours Source	#	%
Update	1	0.81
Test	13	10.57
Daily	0	0.00
Cumulated	109	88.62
N/A	0	0.00

# PoPs	#	%
1	96	78.05
2	26	21.14
3	1	0.81
4	0	0.00
N/A	0	0.00

# PoPs With 12+ Hours	#	%
0	0	0.00
1	115	93.50
2	8	6.50
3	0	0.00
4	0	0.00
N/A	0	0.00

Students: 123

Avg PoP Length (days)	#	%
1 day	18	14.63
2 days - 1 week	3	2.44
1 - 4 weeks(s)	6	4.88
1 - 3 month(s)	18	14.63
3 - 6 months	16	13.01
6 - 12 months	62	50.41
N/A	0	0.00

Avg PoP Hours	#	%
1 - 11	1	0.81
12 - 39	39	31.71
40 - 79	45	36.59
80 - 119	22	17.89
120+	16	13.01
N/A	0	0.00

Periods of Participation



# PoPs With Measurable Skills Gain	#	%
0	63	51.22
1	58	47.15
2	2	1.63
3	0	0.00
4	0	0.00
N/A	0	0.00

Min PoP Length (days)	#	%
1 day	33	26.83
2 days - 1 week	0	0.00
1 - 4 weeks(s)	2	1.63
1 - 3 month(s)	10	8.13
3 - 6 months	16	13.01
6 - 12 months	62	50.41
N/A	0	0.00

Max PoP Length (days)	#	%
1 day	16	13.01
2 days - 1 week	4	3.25
1 - 4 weeks(s)	5	4.07
1 - 3 month(s)	18	14.63
3 - 6 months	18	14.63
6 - 12 months	62	50.41
N/A	0	0.00



New and Revised Tables for PY 18-19

- 1. Table 11 Integrated Education & Training
- 2. Table 2A Reportable Individuals
- 3. Table 4 Revision to capture PoP 1 vs All PoPs
- 4. Table 4A Revision to capture different MSG

Table 11 Outcome Achievement for Participants in Integrated Education and Training Programs Enter the number of all participants in Integrated Education and Training programs for each of the categories listed.

F	irst Period of Part	icipation			All Periods of Partici	pation						
Primary Indicators of Performance	Number of Participants Included in the Indicator	Number of Participants Achieving Outcome or Median Earnings Value	Percentage of Participants Achieving Outcome	Total Periods of Participation	Total Number of Periods of Participation in which Participants Achieved Outcome or Median Earnings Value for All Periods of Participation	Percentage of Participants in All Periods of Participation Achieving Outcome						
(A)	(B)	(C)	(D)	(E)	(F)	(G)						
MSG via Achievement of at Least One Educational Functioning Level Gain												
MSG via Attainment of Secondary School Diploma/ Recognized Equivalent												
MSG via Secondary or Postsecondary Transcript												
MSG via Progress Toward Milestones												
MSG via Passing Technical/ Occupational Skills Exam												
Employment Second Quarter after exit												
Employment Fourth Quarter after exit												
Median Earnings Second			N/A									

Quarter after exit

WIOA Definitions



Participants vs. Reportable Individuals

Participant:

- Only upon achieving 12 contact hours after program entry
- Reported on NRS and Statewide Performance Report tables
- Count toward performance measures

Reportable Individual:

- Provides identifying information
- Taken action that demonstrates an intent to use program services
- Has less than 12 contact hours

New - Table 2A (PY18-19)



Table 2A Reportable Individuals by Age, Ethnicity, and Sex

Enter the number of reportable individuals* who have completed fewer than 12 contact hours by age**, ethnicity***, and sex.

	American Indian or Alaska Native		As	Black or African- Asian American		Hispanic/ Latino		Native Hawaiian or Other Pacific Islander		White		More than One Race		Total	
Age Group	Male	Female	Male	Female	Male	Female	Male	Female	Male	Female	Male	Female	Male	Female	
(A)	(B)	(C)	(D)	(E)	(F)	(G)	(H)	(l)	(J)	(K)	(L)	(M)	(N)	(0)	(P)
16-18															
19-24															
25-44															
45-54															
55-59															
60+															
Total															

New - Table 4 (PY18-19)



Table 4 Measurable Skill Gains (MSG) by Entry Level

Enter the number of participants for each category listed, total attendance hours, number achieving at least one educational functioning level gain, number who attain a secondary school diploma or its recognized equivalent, and periods of participation outcomes.

	First Period of Participation									All Periods of Participation				
Entering Educational Functioning Level	Number of Participants	Total Number of Participants Excluded from MSG Performance	Total Attendance Hours for all participants	Number who achieved at least one educational functioning level gain	Number who attained a secondary school diploma or its recognized equivalent	Number Separated Before Achieving Measurable Skill Gains	Number Remaining in Program without Measurable Skill Gains	Percentage Achieving Measurable Skill Gains	Total number of Periods of Participation	Total number of Periods of Participation in which Participants achieved at least one educational functioning level gain	Total number of Periods of Participation in which a secondary school diploma or its recognized equivalent was attained	Percentage of Periods of Participation with Measurable Skill Gains		
(A)	(B)	(C)	(D)	(E)	(F)	(G)	(H)	(1)	(J)	(K)	(L)	(M)		
ABE Level 1														
ABE Level 2														
ABE Level 3														
ABE Level 4														
ABE Level 5														
ABE Level 6														
ABE Total														
ESL Level 1														
ESL Level 2														
ESL Level 3														
ESL Level 4														
ESL Level 5														
ESL Level 6														
ESL Total														
Grand Total														

New - Table 4A (PY18-19)



Table 4A Educational Functioning Level Gain

English Language Arts (ELA)/Literacy, English Language Proficiency (ELP), Mathematics, Carnegie Units/Credits, and Transition to Postsecondary Education by Entry Level

Enter number of participants achieving educational gain at each level.

Entering Educational Functioning Level (A)	Number of Participants (B)	Number with EFL Gain For ELA/Literacy or ELP by pre- posttesting (C)	Percentage Achieving ELA/Literacy or ELP EFL Gains (D)	Number with EFL Gain For Mathematics by pre- posttesting (E)	Percentage Achieving Mathematics EFL Gains (F)	Number with EFL Gain by Carnegie Units/ Credits (G)	Percentage Achieving EFLGain by Carnegie Units/ Credits (H)	Number with EFL Gain by Transition to Post- secondary Education (I)	Percentage Achieving EFL Gain by Transition to Postsecondary Education (J)
ABE Level 1									
ABE Level 2									
ABE Level 3									
ABE Level 4									
ABE Level 5									
ABE Level 6									
ABE Total									
ESL Level 1									
ESL Level 2									
ESL Level 3									
ESL Level 4									
ESL Level 5									
ESL Level 6									
ESL Total									
Grand Total									




Part III -Features in eTests

- Data Collection Tool in eTests
- Transition from Silverlight to HTML
- Testing on multiple devices

New eTests Features

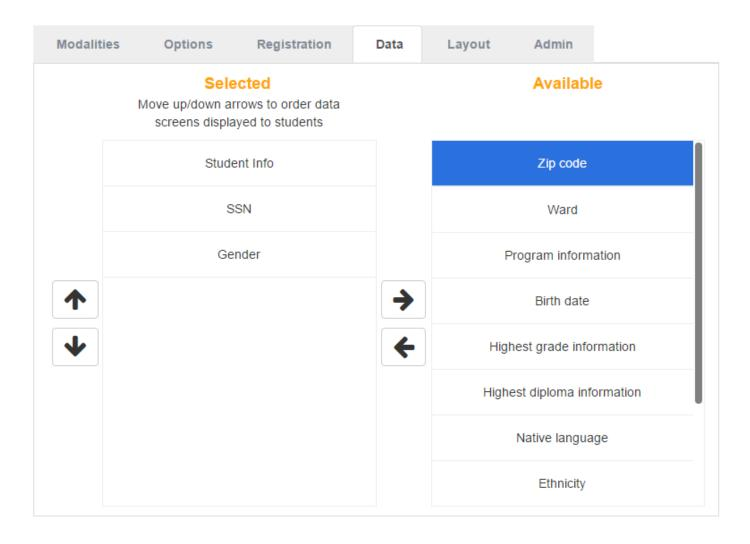




New eTests Features









Touch screen compatible



- Accessibility settings
- You can use the new version with HTML testing sessions now!
 - Contact the CASAS Technology Support Team at <u>techsupport@casas.org</u> and request the <u>HTML</u> instructional-program templates with sets of sessions
 - Using these default templates and sessions will ensure -
 - Standardized test delivery and data collection for <u>WIOA</u> accountability in all labs per site location with <u>CASAS</u> approved assessments for <u>NRS</u>
 - The CASAS Online System automatically presents appropriate-level tests to each of your students
- Transitioning to HTML FAQs
- Steps for Testing Day



Windows 10 required for PCs and laptops

- Compatible with any modern web browser
- You do not need to re-register stations from the Silverlight version





 Note: Internet Explorer is being phased out by Microsoft. It is currently compatible with eTests, but may cease to be at any time.



Chromebooks

- All Chromebook devices are compatible
- Current version of Chrome OS

Install <u>eTests Online Kiosk app</u>





iPads

- 9.7-inch screen or larger
- Minimum 2048 x 1536 resolution
- iOS 11 or higher
- Install <u>eTests Online Guided Access app</u>



Note: Smaller or older iPads are not compatible.



Coming soon: Student Portal for Core Performance Survey

Core Performance Indicators



Who to Track After Exit

Employment Measures

All participants

Median Earnings

Participants
 employed in
 second quarter
 after exit

Credential Measure: Secondary

- Participants at 9th grade or above
- Did not already have a credential

Credential Measure: Postsecondary

Participants
 co-enrolled in
 postsecondary
 education,
 including IET

Data Matching



- In CA fewer than 10% of students provide SSN.
- New mandate: Universal Survey
- Conducted pilot using manual process

Prerequisites



- Agency is collecting email address
- Agency is collecting cell phone
- Student is able to access student portal
 - has mobile phone, or
 - has computer with internet

Workflow



- Run survey wizard in TE
 - Student has no SSN
 - Student is in 2nd or 4th quarter after exit
- TE pushes out invitations to survey
 - sms to cell phones
 - email
- Student responds to survey via portal

Manage Exceptions



- If student doesn't respond...
- If return rate is less than 50%...
- Agency contacts student directly with ability to access portal and enter information for student

Key to Success



Looking Ahead - Two Keys to Success

- Starting with orientation let student know that their adult education provider depends financially on knowing about their success after exit.
- Enable the student to become familiar with getting messages from their provider and interacting with portal.

Student Portal



Phase 1

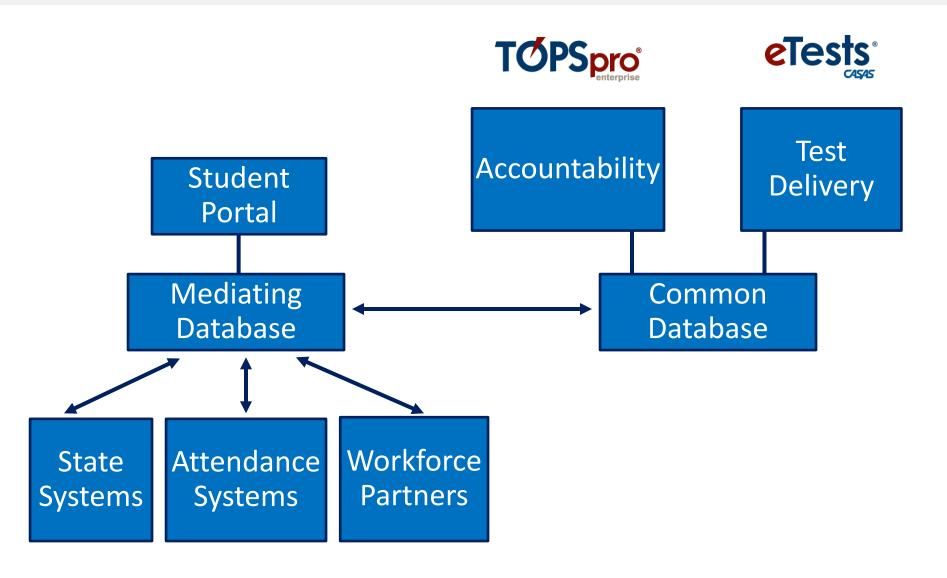
- NRS Core Performance Follow Up Survey
- Unique Student IDs across agencies
- Sample GOALS items in simulated test

Phase 2

- Student Registration
- Monitor Educational Progress
- Interact with Education Provider

Application Diagram





Mobile Access





Student Portal-Benefits



- Students able to access own records
- New channel of communication
- Uses mobile devices
- Helps retain students
- Find students after leaving program
- Ability to follow up on student outcomes
- Practice taking a test with CASAS eTests
- Allow students to register for classes
- Complete demographics from home
- Better engage students in their education
- Assist students in meeting goals
- Offer services including distance learning



Thank You for Attending!

- Be sure to visit the CASAS website at www.casas.org
- Follow us on Twitter <u>language</u> twitter.com/CASASsystem and use the hashtag <u>#casassi2018</u> to tweet updates, photos, and stories.
- Keep in touch with Facebook f facebook.com/CASASsystem use the hashtag #casassi2018 to share photos and post stories.
- Visit us on the <u>War YouTube Channel</u>