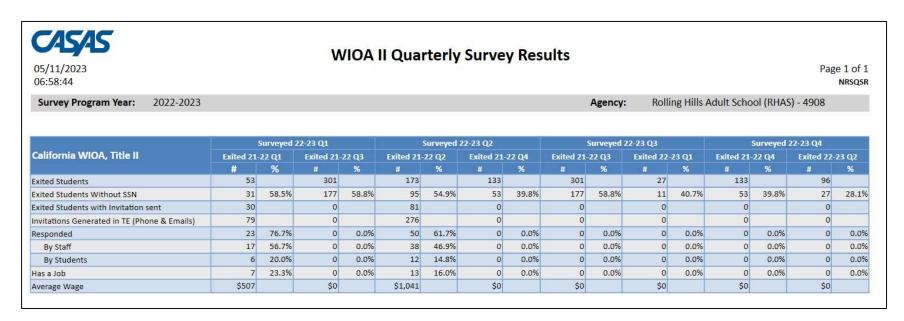
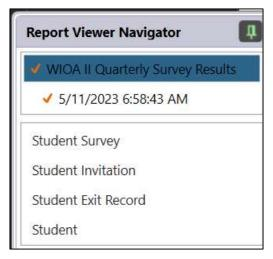
WIOA II Quarterly Survey Results



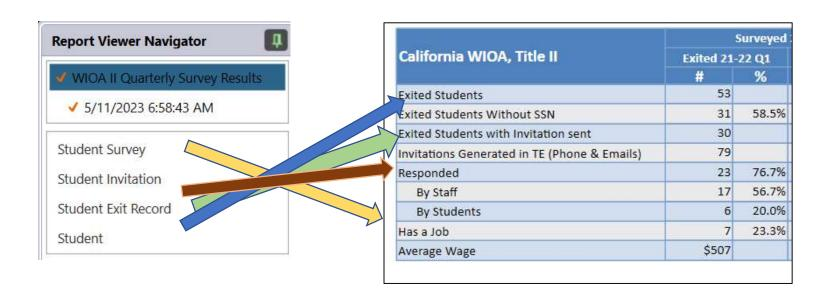


Student Survey – displays student response data

Student Invitation – summarizes automated surveys sent by TE

Student Exit Record – displays exited students by quarter

Student – overall pool of eligible WIOA II learners



California WIOA, Title II	Surveyed 22-23 Q1			
	Exited 21-22 Q1		Exited 21-22 Q	
	#	%	#	%
Exited Students	53		301	
Exited Students Without SSN	30		0	58.8%
Exited Students with Invitation sent	Student Exit Record Population			
invitations Generated in TE (Phone & Emails)				
Responded	Student Population			0.0%
By Staff	17	56.7%	0	0.0%
By Students	6	20.0%	0	0.0%
Has a Job	7	23.3%	0	0.0%
Average Wage	\$507		\$0	

California WIOA, Title II	Surveyed 22-23 Q1					
	Exited 21-22 Q1		Exited 21-22 Q3			
	#	%	#	%		
Exited Students	53		301			
Exited Students Without SSN	31	58.5%	177	58.8%		
Exited Students with Invitation sent	30		0			
Invitations Generated in TE (Phone & Emails)	79		0			
Responded	23	76.7%	0	0,0%		
By Staff	17	56.7%	0	0.0%)%		
By Students		Student :	Student Survey Population)%			
1103 0 300	\$50	Student	Student Population			
Average Wage	700.					

California WIOA, Title II	Surveyed 22-23 Q1				
	Exited 21-22 Q1		Exited 21-22 Q3		
	#	%	#	%	
Exited Students	53		301		
Exited Students Without SSN	31	58.5%	177	58.8%	
Exited Students with Invitation sent	_30	,	0		
Invitations Generated in TE (Phone & Emails)	79		0		
kespondea	2	Student Inv	itation Populat	tion)%	
By Staff	1	Student Population			
By Students		Student Population			
Has a Job	7	23.3%	0	0.0%	
Average Wage	\$507		\$0		