

# TE Functional Role Set-up

Presented by
Fabiola Epperly
Fabiola.Epperly@sweetwaterschools.org

619-934-6126

<u>www.casas.org</u>

casas-si@casas.org



# Why? You might ask...

- Functional roles are used to give different access groups the ability to perform actions in TOPSpro Enterprise, such as:
- Running reports
- Taking attendance for students
- Create entry/update records

For this presentation we will concentrate on the Teacher access group in order for this group to access their own student class records.



Announcements

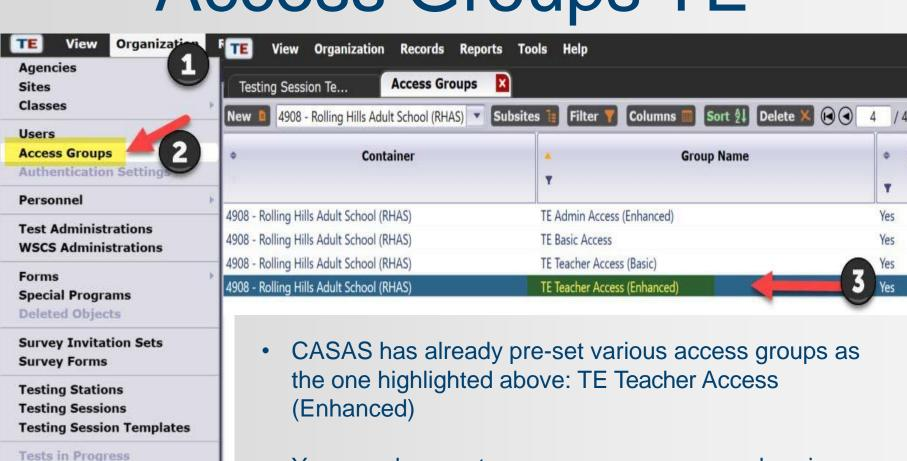
**Data Container Settings** 

**Data Sharing Responses** 

**Active Directory Integration** 

Student Portal

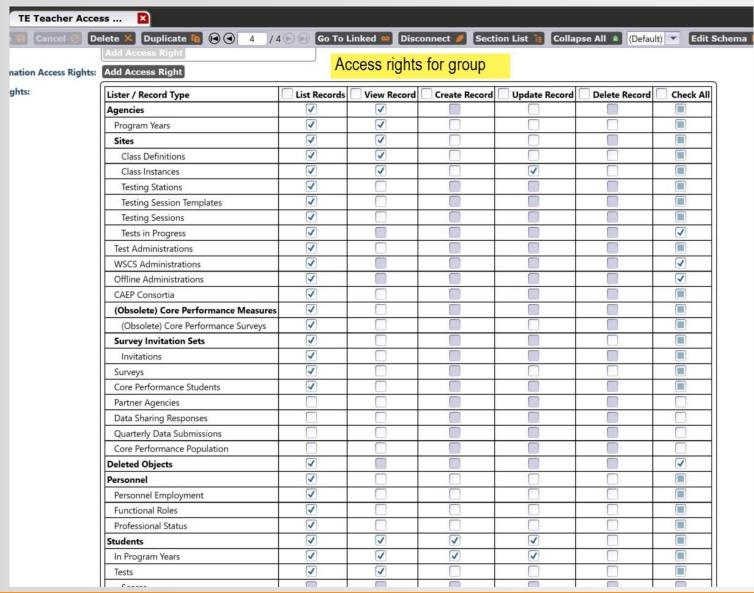
# Access Groups TE



You can also create a new access group and assign personalized rights



# Sample of Access Rights





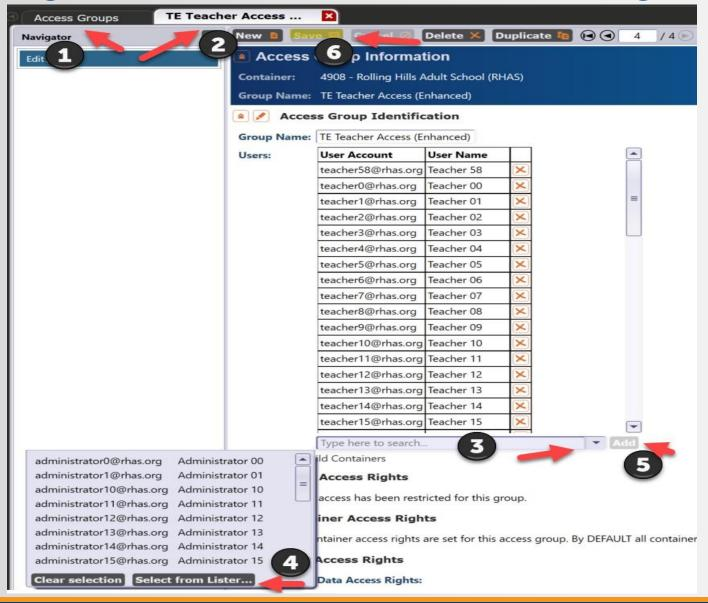
### User (Teacher)

- Make sure your Personnel records have been imported/manually added to TE
- Go to Organization>Access groups>Add teacher
   ..Teacher Access group(TE Teacher Access (Enhanced)

SAVE> record



#### Adding Teacher record to access group

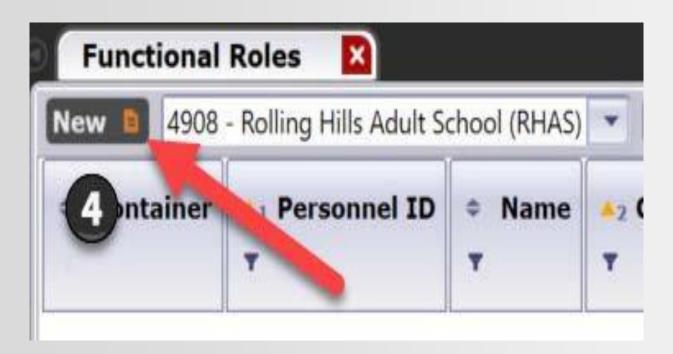


# Functional Role (access to course)

Organization>Personnel>Functional Roles

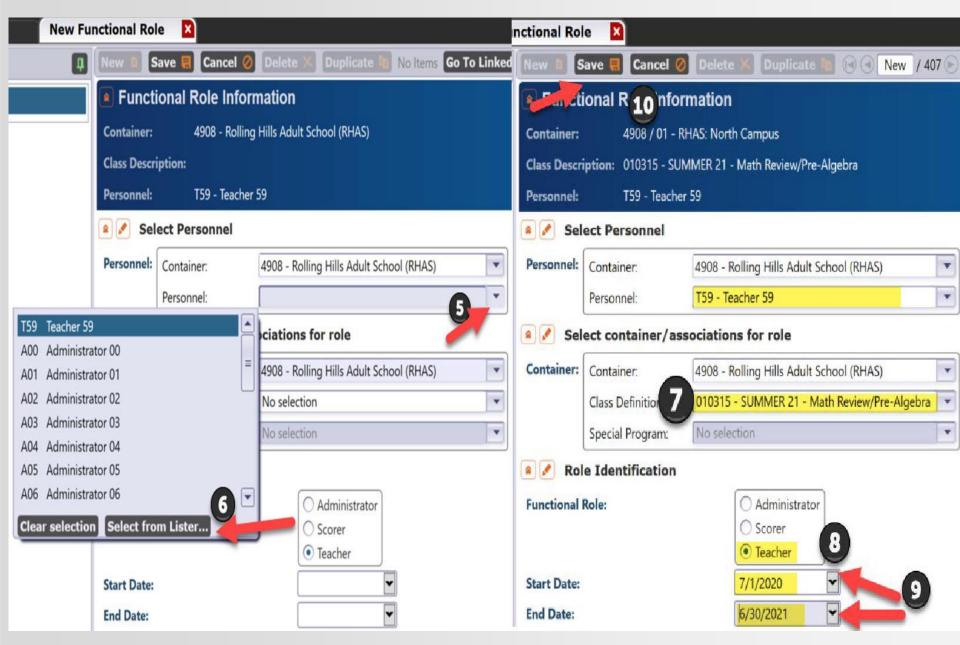


# Adding a New Functional Role



- Select New
- Select Personnel (Teacher)
- Select Class Definition
- Functional Role: Teacher
- Dates: School year







### Teacher login instructions









Assessment (CASAS eTests Online and Paper)





National External Diploma Program



TOPSpro Enterprise Accountability Software



Workforce Skills Certification System





QuickSearch Online Curriculum Materials Database

#### Connect with Summer Institute participants, use #casassi2021 to share!



/CASASsystem



/CASASsystem



/CASASAssessment

www.casas.org

casas-si@casas.org

1-800-255-1036